MIAMI-DADE COUNTY

BUILDING AND NEIGHBORHOOD COMPLIANCE DEPARTMENT

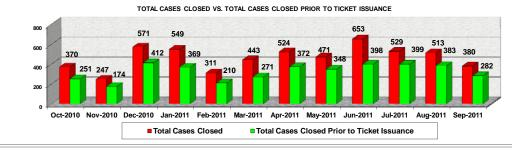
Business Plan

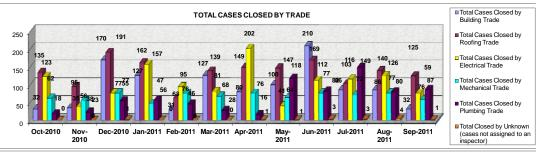
BUILDING CODE VIOLATIONS CLOSED

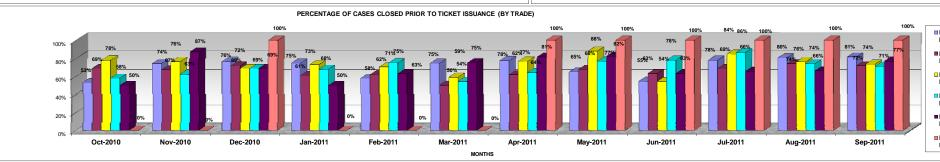
FY 2010-2011

From October 2010 to September 2011

Trom october 2010 to ocptember 2011													
	Oct-2010	Nov-2010	Dec-2010	Jan-2011	Feb-2011	Mar-2011	Apr-2011	May-2011	Jun-2011	Jul-2011	Aug-2011	Sep-2011	TOTAL
Total Cases Closed by Building Trade	32	35	170	127	31	127	80	100	210	86	86	32	1116
Total Cases Closed by Roofing Trade	135	95	191	162	63	139	149	147	169	103	140	125	1618
Total Cases Closed by Electrical Trade	123	38	77	157	95	81	202	41	112	116	126	76	1244
Total Cases Closed by Mechanical Trade	62	56	77	47	76	68	76	64	77	72	77	59	811
Total Cases Closed by Plumbing Trade	18	23	55	56	46	28	16	118	82	149	80	87	758
Total Closed by Unknown (cases not assigned to an inspector)	0	0	1	0	0	0	1	1	3	3	4	1	14
Total Cases Closed	370	247	571	549	311	443	524	471	653	529	513	380	5561
Cases Closed Prior to Ticket Issuance - Building Trade	17	26	130	95	18	95	62	65	115	67	69	26	785
Cases Closed Prior to Ticket Issuance - Roofing Trade	93	64	137	99	39	70	92	100	107	71	104	90	1066
Cases Closed Prior to Ticket Issuance - Electrical Trade	96	29	53	115	67	48	155	36	61	98	96	56	910
Cases Closed Prior to Ticket Issuance - Mechanical Trade	36	35	53	32	57	37	49	49	60	62	57	42	569
Cases Closed Prior to Ticket Issuance - Plumbing Trade	9	20	38	28	29	21	13	97	52	98	53	67	525
Cases Closed by Unknown Prior to Ticket Isuance (cases not assigned to an inspector)	0	0	1	0	0	0	1	1	3	3	4	1	14
Total Cases Closed Prior to Ticket Issuance	251	174	412	369	210	271	372	348	398	399	383	282	3869
Percentage of Cases Closed Prior to Ticket - Building Trade	53%	74%	76%	75%	58%	75%	78%	65%	55%	78%	80%	81%	70%
Percentage of Cases Closed Prior to Ticket - Roofing Trade	69%	67%	72%	61%	62%	50%	62%	68%	63%	69%	74%	72%	66%
Percentage of Cases Closed Prior to Ticket - Electrical Tarde	78%	76%	69%	73%	71%	59%	77%	88%	54%	84%	76%	74%	73%
Percentage of Cases Closed Prior to Ticket - Mechanical Trade	58%	63%	69%	68%	75%	54%	64%	77%	78%	86%	74%	71%	70%
Percentage of Cases Closed Prior to Ticket - Plumbing Trade	50%	87%	69%	50%	63%	75%	81%	82%	63%	66%	66%	77%	69%
Percentage of Cases Closed Prior to Ticket - Unknown Trade	0%	0%	100%	0%	0%	0%	100%	100%	100%	100%	100%	100%	100%
Percentage of Cases Closed Prior to Ticket	67.84%	70.45%	72.15%	67.21%	67.52%	61.17%	70.99%	73.89%	60.95%	75.43%	74.66%	74.21%	69.57%







- Percentage of Cases Closed Prior to Ticket -Building Trade
- Percentage of Cases Closed Prior to Ticket -Roofing Trade
- Percentage of Cases Closed Prior to Ticket -Electrical Tarde
- Percentage of Cases Closed Prior to Ticket -
- ■Percentage of Cases Closed Prior to Ticket Plumbing Trade
- Percentage of Cases Closed Prior to Ticket -Unknown Trade

Chair Propored By Building Department, Compiler Services Data Compiled By ITD

REGULATION Q. DISD VOLLATION S. SEPTEMBER PY. 2019-2011 Voluntons

10/14/19