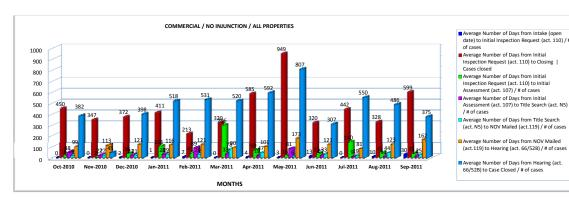
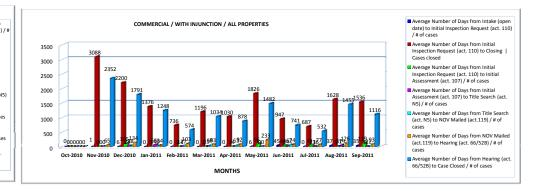
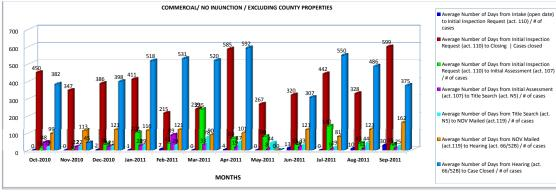
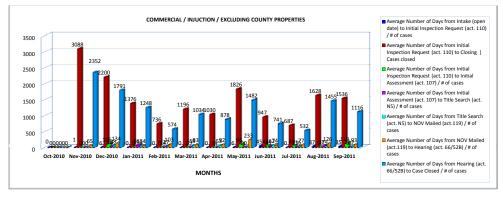
MIAMI-DADE COUNTY BUILDING AND NEIGHBORHOOD COMPLIANCE DEPARTMENT UNSAFE STRUCTURES MEASURES Fiscal Year 2010-2011

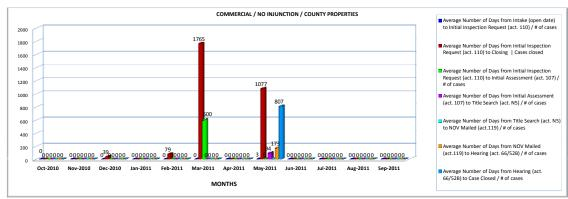
							KES FI																	
COMMERCIAL NO INJUNCTION (ALL PROPERTIES)	Oct-2010		Nov	/-2010	Dec-2	10	Jan-2011		Feb-2011		Mar-2011		Apr-2011		May-2011	Jun-	2011	Jul-2011		Aug-2011		Sep-2011		YTD TOTAL
Average Number of Days from Intake (open date) to Initial Inspection Request (act. 110) / # of cases		1						32	-	T_0						7 1			1	10	1.0			101AL
Average Number of Days from Initial Inspection Request (act. 110) to Closing Cases closed	450	11	٠,	0 17 347 17	372	25	411	32	213	56	320	19	585	24	949 5			442	11	328	16	30 599	24	6 3 486 3
Average Number of Days from Initial Inspection Request (act. 110) to Initial Assessment (act. 107) / # of	430		<u> </u>	J47 17	3/2	23	4.1	32	213	30	320	13	303	2-7	343 3.	, 3.	.0 12	742		320		333	24	400 3
cases	16	11		2 8	36	11	101	7	41	12	296	6	69	18	16 50	6 3	3 9	140	11	43	13	35	22	48 1
Average Number of Days from Initial Assessment (act. 107) to Title Search (act. N5) / # of cases	48	11		22 8	21	11	28	7	89	11	33	5	19	18	81 47	7 2	0 8	9	10	11	13	14	20	42 1
Average Number of Days from Title Search (act. N5) to NOV Mailed (act.119) / # of cases	19	11		22 8	21	10	29	5	29	8	78	2		16	6 43		3 8	19	3	44	5	25	19	23 1
Average Number of Days from NOV Mailed (act.119) to Hearing (act. 66/52B) / # of cases	99	8		113 6	121	8	116	5	121	10	90	2	101	14	173 45			81	3	123	4	162	14	139 1
Average Number of Days from Hearing (act. 66/52B) to Case Closed / # of cases	382	8		45 6	398	8	518	5	531	10	520	2	592	14	807 45	5 30	7 6	550	3	486	4	375	14	566 1
COMMERCIAL WITH INJUNCTION (ALL PROPERTIES)	Oct-2010		Nov	/-2010	Dec-2	10	Jan-2011		Feb-2011		Mar-2011		Apr-2011		May-2011	Jun-	2011	Jul-2011		Aug-2011		Sep-2011		YTD TOTAL
Average Number of Days from Intake (open date) to Initial Inspection Request (act. 110) / # of cases	0	0		1 2	6	3	0	3	0	2	0	1	0	1	6 2	. 4	5 3	0	2	37	3	35	7	18
Average Number of Days from Initial Inspection Request (act. 110) to Closing Cases closed	0	0	3	088 2	220	3	1376	3	736	2	1196	1	1030	1	1826 2			687	2	1628	3	1536	7	1521
Average Number of Days from Initial Inspection Request (act. 110) to Initial Assessment (act. 107) / # of																								
cases	0	0		0 0	105	2	5	3	0	2	1	1	3	1	96 2	: 4	4 3	49	2	5	2	119	6	57
Average Number of Days from Initial Assessment (act. 107) to Title Search (act. N5) / # of cases	0	0		0 0	1	1	66	2	14	1	19	1		1	0 0			13	2	37	1	9	5	22
Average Number of Days from Title Search (act. N5) to NOV Mailed (act.119) / # of cases	0	0	1	0 0	38	1	34	2	27	1	59	1	53	1	0 0	6		16	2	19	1	22	5	35
Average Number of Days from NOV Mailed (act.119) to Hearing (act. 66/52B) / # of cases	0	0		65 1	134	3	54	3	103	2	83	1	92 878	1	233 2	. 7		77	2	126	3	93 1116	6	103
Average Number of Days from Hearing (act. 66/52B) to Case Closed / # of cases	0	0			179		1248	3	574	2	1034	_ 1		1	1-102			532	2	1455	3		6	
COMMERCIAL NO INJUNCTION (EXCLUDING COUNTY PROPERTIES)	Oct-2010		Nov	/-2010	Dec-2	10	Jan-2011		Feb-2011		Mar-2011		Apr-2011		May-2011	Jun-	2011	Jul-2011		Aug-2011		Sep-2011		YTD TOTAL
Average Number of Days from Intake (open date) to Initial Inspection Request (act. 110) / # of cases	0	11		0 17	, 2	24	1	32	7	55	0	18	4	24	0 9	1	3 12	0	11	10	16	30	24	6 2
Average Number of Days from Initial Inspection Request (act. 110) to Closing Cases closed	450	11	3	347 17	386	24	411	32	215	55	239	18	585	24	267 9	3:	0 12	442	11	328	16	599	24	372 2
Average Number of Days from Initial Inspection Request (act. 110) to Initial Assessment (act. 107) / # of cases	16	44			20	44	101	1,	41	12	235	_	69	40	80 8	. 3	.	140	11	43	42	35	22	59 1
Average Number of Days from Initial Assessment (act. 107) to Title Search (act. N5) / # of cases	48	11		22 8	21	11	28	7	89	11	33	5		18	8 7			9	10	11	13	14	20	26 1
Average Number of Days from Title Search (act. N5) to NOV Mailed (act.119) / # of cases	19	11		22 8	_	10		5	29	8	78	2		16	44 3			19	3	44	5	25	19	31
Average Number of Days from NOV Mailed (act.119) to Hearing (act. 66/52B) / # of cases	99	8		113 6			116	5	121	10		2		14	0 0			81	3	123	4	162	14	119
Average Number of Days from Hearing (act. 66/52B) to Case Closed / # of cases	382	8	<u> </u>	45 6	398	8	518	5	531	10	520	2	592	14	0 0	31	7 6	550	3	486	4	375	14	430
COMMERCIAL WITH INJUNCTION (EXCLUDING COUNTY PROPERTIES)	Oct-2010		Nov	<i>y</i> -2010	Dec-2	10	Jan-2011		Feb-2011		Mar-2011		Apr-2011		May-2011	Jun-	2011	Jul-2011		Aug-2011		Sep-2011		YTD TOTAL
Average Number of Days from Intake (open date) to Initial Inspection Request (act. 110) / # of cases								_		1		Т												
												١.					- -							
	0	0		1 2	6	3	0	3	0	2	0	1	0	1	6 2	. 4		0	2	37	3	35	7	18
Average Number of Days from Initial Inspection Request (act. 110) to Closing Cases closed	0	0	3	1 2	6 220	3	0 1376	3	0 736	2	0 1196	1	1030	1	6 2 1826 2	! 4 ! 9		687	2	37 1628	3	35 1536	7	18
		0	3	1 2 088 2	6 220 105	3	0 1376 5	3 3	0 736	2 2	0 1196	1 1	1030	1 1	6 2 1826 2 96 2		3	0 687 49	2 2 2		3 3 2		7 7 6	
Average Number of Days from Initial Inspection Request (act. 110) to Closing Cases closed Average Number of Days from Initial Inspection Request (act. 110) to Initial Assessment (act. 107) / # of		0 0 0		1 2 088 2 0 0 0 0		3 3 2 1	0 1376 5 66	3 3 2	0 736 0 14	2 2 1	0 1196 1 19	1 1 1	0 1030 3 4	1 1 1 1	6 2 1826 2 96 2 0 0	94	3 4 3		2 2 2 2		3 3 2 1	1536	7 7 6 5	1521
Average Number of Days from Initial Inspection Request (act. 110) to Closing Cases closed Average Number of Days from Initial Inspection Request (act. 110) to Initial Assessment (act. 107) / # of cases	0	0 0 0		0 0	105	3 2 1 1	5	3 3 2 2	0	2 2 1	1	1 1 1 1	3	1 1 1 1	96 2	94	3 4 3 4 3	49	2 2 2 2	1628	3 3 2 1 1	1536	7 7 6 5	1521
Average Number of Days from Initial Inspection Request (act. 110) to Closing Cases closed Average Number of Days from Initial Inspection Request (act. 110) to Initial Assessment (act. 107) / # of cases Average Number of Days from Initial Assessment (act. 107) to Title Search (act. N5) / # of cases	0 0	0 0 0 0 0		0 0	105	1 1	5 66	+-	0	2 2 2 1 1	1 19	1 1 1 1 1	3 4	1 1 1 1 1 1	96 2	. 94 . 4 . 2	3 4 3 4 3 2 3	49 13		1628 5 37	3 3 2 1 1 3	1536 119 9	7 7 6 5 5	1521 57 22
Average Number of Days from Initial Inspection Request (act. 110) to Closing Cases closed Average Number of Days from Initial Inspection Request (act. 110) to Initial Assessment (act. 107) / # of cases Average Number of Days from Initial Assessment (act. 107) to Title Search (act. N5) / # of cases Average Number of Days from Title Search (act. N5) to NOV Mailed (act.119) / # of cases	0 0 0	0 0 0 0 0		0 0 0 0	105 28 38	1 1 3	5 66 34	2	0 14 27	2 2 1 1 2 2 2	1 19 59	1 1 1 1 1 1	3 4 53 92	1 1 1 1 1 1 1 1	96 2 0 0 0 0	: 94 : 4 0 2 0 6	17 3 4 3 4 3 2 3 4 3	49 13 16	2	1628 5 37 19	3 3 2 1 1 3 3	1536 119 9 22	5	1521 57 22 35
Average Number of Days from Initial Inspection Request (act. 110) to Closing Cases closed Average Number of Days from Initial Inspection Request (act. 110) to Initial Assessment (act. 107) / # of cases Average Number of Days from Initial Assessment (act. 107) to Title Search (act. N5) / # of cases Average Number of Days from Title Search (act. N5) to NOV Mailed (act.119) / # of cases Average Number of Days from NOV Mailed (act.119) to Hearing (act. 66/52B) / # of cases	0 0 0 0 0	0 0 0 0 0	2	0 0 0 0 0 0 65 1	105 28 38 134	1 1 3 3	5 66 34 54	2	0 14 27 103	2 2 1 1 2 2	1 19 59 83	1 1 1 1 1 1	3 4 53 92	1 1 1 1 1 1 1 1	96 2 0 0 0 0 233 2	: 94 : 4 0 2 0 6	17 3 4 3 4 3 2 3 4 3 11 3	49 13 16 77	2	1628 5 37 19	3 3 2 1 1 3 3	1536 119 9 22 93	5 6 6	1521 57 22 35 103 1179
Average Number of Days from Initial Inspection Request (act. 110) to Closing Cases closed Average Number of Days from Initial Inspection Request (act. 110) to Initial Assessment (act. 107) / # of cases Average Number of Days from Initial Assessment (act. 107) to Title Search (act. N5) / # of cases Average Number of Days from Title Search (act. N5) to NOV Mailed (act.119) / # of cases Average Number of Days from NOV Mailed (act.119) to Hearing (act. 66/52B) / # of cases Average Number of Days from Hearing (act. 66/52B) to Case Closed / # of cases	0 0 0 0	0 0 0 0 0	2	0 0 0 0 0 0 65 1 352 1	105 28 38 134 179	1 1 3 3	5 66 34 54 1248	2	0 14 27 103 574	2 2 1 1 2 2	1 19 59 83 1034	1 1 1 1 1 1	3 4 53 92 878	1 1 1 1 1 1 1 1 1 1 1 1 1 1 1 1 1 1 1 1	96 2 0 0 0 0 233 2 1482 2	9 9 4 1 2 1 6 1 7 4 1 7 4 1 1 1 1 1 1 1 1 1 1 1 1 1 1	17 3 4 3 4 3 2 3 4 3 11 3	49 13 16 77 532	2	1628 5 37 19 126 1455	3 3 2 1 1 3 3 3	1536 119 9 22 93 1116	5 6 6	57 22 35 103 1179
Average Number of Days from Initial Inspection Request (act. 110) to Closing Cases closed Average Number of Days from Initial Inspection Request (act. 110) to Initial Assessment (act. 107) / # of cases Average Number of Days from Initial Assessment (act. 107) to Title Search (act. N5) / # of cases Average Number of Days from Title Search (act. N5) to NOV Mailed (act.119) / # of cases Average Number of Days from NOV Mailed (act.119) to Hearing (act. 66/52B) / # of cases Average Number of Days from Hearing (act. 66/52B) to Case Closed / # of cases COMMERCIAL NO INJUNCTION (COUNTY PROPERTIES) Average Number of Days from Intake (open date) to Initial Inspection Request (act. 110) / # of cases	0 0 0 0 0 0 0 0 0 0 0	0 0 0 0 0 0 0 0 0 0 0 0 0 0 0 0 0 0 0 0	2 Nov	0 0 0 0 0 0 65 1 1352 1 1 2010 0 0	105 28 38 134 179 Dec-20	1 1 3 3	5 66 34 54 1248 Jan-2011	2 3 3	0 14 27 103 574 Feb-2011	2 2 1 1 2 2	1 19 59 83 1034 Mar-2011	1 1 1 1 1 1 1 1 1 1 1 1 1 1 1 1 1 1 1 1	3 4 53 92 878 Apr-2011	1 1 1 1 1 1 1 1 1 0 0	96 2 0 0 0 0 233 2 1482 2 May-2011	94 4 1 2 1 6 6 1 7 7 1 Jun-	34 3 4 3 3 2 3 4 3 3 11 3 22011 0 0	49 13 16 77 532 Jul-2011	2 2 2	1628 5 37 19 126 1455 Aug-2011	3 3 2 1 1 3 3 3	1536 119 9 22 93 1116 Sep-2011	5 6 6	1521 57 22 35 103 1179 YTD TOTAL
Average Number of Days from Initial Inspection Request (act. 110) to Closing Cases closed Average Number of Days from Initial Inspection Request (act. 110) to Initial Assessment (act. 107) / # of cases Average Number of Days from Initial Assessment (act. 107) to Title Search (act. N5) / # of cases Average Number of Days from Title Search (act. N5) to NOV Mailed (act.119) / # of cases Average Number of Days from NOV Mailed (act.119) to Hearing (act. 66/52B) / # of cases Average Number of Days from Hearing (act. 66/52B) to Case Closed / # of cases COMMERCIAL NO INJUNCTION (COUNTY PROPERTIES) Average Number of Days from Intake (open date) to Initial Inspection Request (act. 110) / # of cases Average Number of Days from Initial Inspection Request (act. 110) to Closing Cases closed	0 0 0 0	0 0 0 0 0 0	2 Nov	0 0 0 0 0 0 65 1 352 1	105 28 38 134 179	1 1 3 3	5 66 34 54 1248	2	0 14 27 103 574	2 2 1 1 2 2	1 19 59 83 1034	1 1 1 1 1 1 1 1 1	3 4 53 92 878	1 1 1 1 1 1 1 0 0 0	96 2 0 0 0 0 233 2 1482 2	94 4 1 2 1 6 6 1 7 7 1 Jun-	34 3 4 3 3 2 3 4 3 3 11 3 22011 0 0	49 13 16 77 532	2	1628 5 37 19 126 1455	3 3 2 1 1 3 3 3	1536 119 9 22 93 1116	5 6 6	1521 57 22 35 103 1179
Average Number of Days from Initial Inspection Request (act. 110) to Closing Cases closed Average Number of Days from Initial Inspection Request (act. 110) to Initial Assessment (act. 107) / # of cases Average Number of Days from Initial Assessment (act. 107) to Title Search (act. N5) / # of cases Average Number of Days from Title Search (act. N5) to NOV Mailed (act.119) / # of cases Average Number of Days from NOV Mailed (act.119) to Hearing (act. 66/52B) / # of cases Average Number of Days from Hearing (act. 66/52B) to Case Closed / # of cases COMMERCIAL NO INJUNCTION (COUNTY PROPERTIES) Average Number of Days from Intake (open date) to Initial Inspection Request (act. 110) / # of cases	0 0 0 0 0 0 0 0 0 0 0	0 0 0 0 0 0 0	2 Nov	0 0 0 0 0 0 65 1 1352 1 1 2010 0 0	105 28 38 134 179 Dec-20	1 1 3 3	5 66 34 54 1248 Jan-2011	2 3 3	0 14 27 103 574 Feb-2011	2 2 1 1 2 2 2	1 19 59 83 1034 Mar-2011	1 1 1 1 1 1 1 1 1 1 1	3 4 53 92 878 Apr-2011	1 1 1 1 1 1 1 1 0 0 0 0	96 2 0 0 0 0 233 2 1482 2 May-2011	94 4 1 2 1 6 6 1 7 7 1 Jun-	34 3 3 4 3 3 2 3 4 3 3 11 3 2 2 0 11 0 0 0 0	49 13 16 77 532 Jul-2011	2 2 2	1628 5 37 19 126 1455 Aug-2011	3 3 2 1 1 3 3 3	1536 119 9 22 93 1116 Sep-2011	5 6 6	1521 57 22 35 103 1179 YTD TOTAL
Average Number of Days from Initial Inspection Request (act. 110) to Closing Cases closed Average Number of Days from Initial Inspection Request (act. 110) to Initial Assessment (act. 107) / # of cases Average Number of Days from Initial Assessment (act. 107) to Title Search (act. N5) / # of cases Average Number of Days from Title Search (act. N5) to NOV Mailed (act.119) / # of cases Average Number of Days from NOV Mailed (act.119) to Hearing (act. 66/52B) / # of cases Average Number of Days from Hearing (act. 66/52B) to Case Closed / # of cases COMMERCIAL NO INJUNCTION (COUNTY PROPERTIES) Average Number of Days from Initial Inspection Request (act. 110) / # of cases Average Number of Days from Initial Inspection Request (act. 110) to Closing Cases closed Average Number of Days from Initial Inspection Request (act. 110) to Initial Assessment (act. 107) / # of	0 0 0 0 0 0 0 0 0 0 0 0 0 0 0	0 0 0 0 0 0 0	2 Nov	0 0 0 0 0 0 65 1 1352 1 1 2010 0 0	105 28 38 134 179 Dec-20 0	1 1 3 3	5 66 34 54 1248 Jan-2011	2 3 3	0 14 27 103 574 Feb-2011	2 2 1 1 2 2 2	1 19 59 83 1034 <i>Mar-2011</i> 0 1765	1 1 1 1 1 1 0	3 4 53 92 878 Apr-2011 0	1 1 1 1 1 1 1 1 1 1 1 1 1 1 1 1 1 1 1 1	96 2 0 0 0 0 233 2 1482 2 May-2011	9 9 9 9 9 9 9 9 9 9 9 9 9 9 9 9 9 9 9	17 3 4 3 4 3 2 3 4 3 11 3 11 3 10 0 0 0	49 13 16 77 532 Jul-2011 0	2 2 2	1628 5 37 19 126 1455 Aug-2011 0	3 3 3 1 1 1 1 3 3 3 3	1536 119 9 22 93 1116 Sep-2011	5 6 6	1521 57 22 35 103 1179 YTD TOTAL 3
Average Number of Days from Initial Inspection Request (act. 110) to Closing Cases closed Average Number of Days from Initial Inspection Request (act. 110) to Initial Assessment (act. 107) / # of cases Average Number of Days from Initial Assessment (act. 107) to Title Search (act. N5) / # of cases Average Number of Days from Title Search (act. N5) to NOV Mailed (act.119) / # of cases Average Number of Days from NOV Mailed (act.119) to Hearing (act. 66/52B) / # of cases Average Number of Days from Hearing (act. 66/52B) to Case Closed / # of cases COMMERCIAL NO INJUNCTION (COUNTY PROPERTIES) Average Number of Days from Initial Inspection Request (act. 110) / # of cases Average Number of Days from Initial Inspection Request (act. 110) to Closing Cases closed Average Number of Days from Initial Inspection Request (act. 110) to Initial Assessment (act. 107) / # of cases	0 0 0 0 0 0 0 0 0 0 0 0 0	0 0 0 0 0 0 0 0 0 0 0 0 0 0 0 0 0 0 0 0	2 Nov	0 0 0 0 0 0 65 1 1 7-2010 0 0 0 0 0 0 0	105 28 38 134 179 Dec-20 0 39	1 1 3 3	5 66 34 54 1248 Jan-2011 0 0	2 3 3 3	0 14 27 103 574 Feb-2011 0 79	2 2 1 1 2 2 2 1 1 1 0 0	1 19 59 83 1034 Mar-2011 0 1765	1 1 1	3 4 53 92 878 Apr-2011 0 0	1 1 1 1 1 1 1 1 1 1 1 1 1 1 1 1 1 1 1 1	96 2 0 0 0 0 233 2 1482 2 May-2011 3 44 1077 44	9. 44 20 60 60 77 77 Jun-	17 3 4 3 4 3 2 3 4 3 11 3 22011	49 13 16 77 532 Jul-2011 0 0	2 2 2 2 0 0	1628 5 37 19 126 1455 Aug-2011 0 0	3 3 3 3 2 2 1 1 1 1 1 3 3 3 3 3 3 3 3 3	1536 119 9 22 93 1116 Sep-2011	5 6 6 6	1521 57 22 35 103 1179 YTD YTD TOTAL 3 1051
Average Number of Days from Initial Inspection Request (act. 110) to Closing Cases closed Average Number of Days from Initial Inspection Request (act. 110) to Initial Assessment (act. 107) / # of cases Average Number of Days from Initial Assessment (act. 107) to Title Search (act. N5) / # of cases Average Number of Days from Title Search (act. N5) to NOV Mailed (act.119) / # of cases Average Number of Days from NOV Mailed (act.119) to Hearing (act. 66/52B) / # of cases Average Number of Days from Hearing (act. 66/52B) to Case Closed / # of cases COMMERCIAL NO INJUNCTION (COUNTY PROPERTIES) Average Number of Days from Initial Inspection Request (act. 110) to Closing Cases closed Average Number of Days from Initial Inspection Request (act. 110) to Closing Cases closed Average Number of Days from Initial Inspection Request (act. 110) to Initial Assessment (act. 107) / # of cases Average Number of Days from Initial Assessment (act. 107) to Title Search (act. N5) / # of cases Average Number of Days from Title Search (act. N5) to NOV Mailed (act.119) / # of cases Average Number of Days from Title Search (act. N5) to NOV Mailed (act.119) / # of cases	0 0 0 0 0 0 0 0 0 0 0 0 0 0 0 0 0 0 0	0 0 0 0 0 0 0 0	2 Nov	0 0 0 0 0 0 65 1 1 3352 1 12010 0 0 0 0 0 0 0 0 0 0 0 0 0 0 0 0 0 0	105 28 38 134 179 Dec-20 0 39 0 0 0 0	2 1 1 3 3 3 100	5 66 34 54 1248 Jan-2011 0 0	2 3 3 0 0 0	0 14 27 103 574 Feb-2011 0 79	1 1 0 0 0 0 0	1 19 59 83 1034 Mar-2011 0 1765 600 0	1 1 0 0 0	3 4 53 54 55 59 59 578 Apr-2011 0 0 0 0 0 0 0 0 0 0 0 0 0 0 0 0 0 0	0 0 0 0 0 0 0	96 2 0 0 0 0 0 0 233 2 24482 2 May-2011 3 44 1077 44 94 44 3 44 173 44	. 94 . 4 . 6 . 7 . 7 . Jun-	3 4 3 4 3 4 3 4 3 4 3 4 3 4 3 4 1 3 4 1 3 4 1 3 4 1 1 3 4 1 1 3 4 1 1 1 3 4 1 1 1 1	49 13 16 77 532 Jul-2011 0 0 0 0 0 0	2 2 2 2 0 0 0 0	1628 5 37 19 126 1455 Aug-2011 0 0 0 0	3 3 2 1 1 1 1 3 3 3 0 0 0 0 0	1536 119 9 22 93 1116 Sep-2011	5 6 6 6 0 0 0 0 0 0 0 0 0 0 0 0 0 0 0 0	1521
Average Number of Days from Initial Inspection Request (act. 110) to Closing Cases closed Average Number of Days from Initial Inspection Request (act. 110) to Initial Assessment (act. 107) /# of cases Average Number of Days from Initial Assessment (act. 107) to Title Search (act. N5) /# of cases Average Number of Days from Title Search (act. N5) to NOV Mailed (act.119) /# of cases Average Number of Days from NOV Mailed (act.119) to Hearing (act. 66/52B) /# of cases Average Number of Days from Hearing (act. 66/52B) to Case Closed /# of cases COMMERCIAL NO INJUNCTION (COUNTY PROPERTIES) Average Number of Days from Initial Inspection Request (act. 110) /# of cases Average Number of Days from Initial Inspection Request (act. 110) to Closing Cases closed Average Number of Days from Initial Inspection Request (act. 110) to Initial Assessment (act. 107) /# of cases Average Number of Days from Initial Assessment (act. 107) to Title Search (act. N5) /# of cases Average Number of Days from Initial Assessment (act. 107) to Title Search (act. N5) /# of cases	0 0 0 0 0 0 0 0 0 0 0 0 0 0 0	0 0 0 0 0 0 0 0	2 Nov	0 0 0 0 0 65 1 1 7-2010 0 0 0 0 0 0 0 0 0 0 0 0 0 0	105 28 38 134 179 Dec-20 0 39 0 0 0 0	2 1 1 3 3 3 3 110 1 1 0 0 0	5 66 34 54 1248 Jan-2011 0 0	2 3 3 3	0 14 27 103 574 Feb-2011 0 79 0	2 2 1 1 2 2 2 1 1 1 0 0 0	1 19 59 83 1034 Mar-2011 0 1765 600 0 0	1 1 0 0	3 4 53 54 55 59 59 578 Apr-2011 0 0 0 0 0 0 0 0 0 0 0 0 0 0 0 0 0 0	1 1 1 1 1 1 1 1 1 1 1 1 1 1 1 1 1 1 1	96 2 0 0 0 0 233 2 1482 2 May-2011 3 44 1077 44 94 44 3 44	. 94 . 4 . 6 . 7 . 7 . Jun-	3 4 3 4 3 4 3 4 3 4 3 4 3 4 3 4 1 3 4 1 3 4 1 3 4 1 1 3 4 1 1 3 4 1 1 1 3 4 1 1 1 1	49 13 16 77 532 Jul-2011 0 0 0	2 2 2 2 0 0 0	1628 5 37 19 126 1455 Aug-2011 0 0 0	3 3 3 3 3 3 3 3 3 3 3 3 3 3 3 3 3 3 3	1536 119 9 22 93 1116 Sep-2011	5 6 6 0 0 0	1521 57 22 35 103 1179 YTD TOTAL 3 1051 18 94 3
Average Number of Days from Initial Inspection Request (act. 110) to Closing Cases closed Average Number of Days from Initial Inspection Request (act. 110) to Initial Assessment (act. 107) /# of cases Average Number of Days from Initial Assessment (act. 107) to Title Search (act. N5) /# of cases Average Number of Days from Title Search (act. N5) to NOV Mailed (act.119) /# of cases Average Number of Days from NOV Mailed (act.119) to Hearing (act. 66/52B) /# of cases Average Number of Days from Hearing (act. 66/52B) to Case Closed /# of cases COMMERCIAL NO INJUNCTION (COUNTY PROPERTIES) Average Number of Days from Initial Inspection Request (act. 110) /# of cases Average Number of Days from Initial Inspection Request (act. 110) to Closing Cases closed Average Number of Days from Initial Inspection Request (act. 110) to Initial Assessment (act. 107) /# of cases Average Number of Days from Initial Assessment (act. 107) to Title Search (act. N5) /# of cases Average Number of Days from Title Search (act. N5) to NOV Mailed (act.119) /# of cases Average Number of Days from NOV Mailed (act.119) to Hearing (act. 66/52B) /# of cases Average Number of Days from NOV Mailed (act.119) to Case Closed /# of cases	0 0 0 0 0 0 0 0 0 0 0 0 0 0 0 0 0 0 0	0 0 0 0 0 0 0 0 0 0 0 0 0 0 0 0 0 0 0 0	2 Nov	0 0 0 0 0 0 65 1 1 3352 1 12010 0 0 0 0 0 0 0 0 0 0 0 0 0 0 0 0 0 0	105 28 38 134 179 Dec-20 0 39 0 0 0 0	1 1 0 0 0 0 0 0 0	5 66 34 54 1248 Jan-2011 0 0	2 3 3 0 0 0	0 14 27 103 574 Feb-2011 0 79 0 0	1 1 0 0 0 0 0	1 19 59 83 1034 Mar-2011 0 1765 600 0 0	1 1 0 0 0	3 4 53 54 55 59 59 578 Apr-2011 0 0 0 0 0 0 0 0 0 0 0 0 0 0 0 0 0 0	0 0 0 0 0	96 2 0 0 0 0 0 0 233 2 24482 2 May-2011 3 44 1077 44 94 44 3 44 173 44	. 94 . 4 . 6 . 7 . 7 . Jun-	3 4 3 4 3 2 3 4 3 3 11 3 22011 1 0 0 0 0 0 0 0 0 0 0 0 0 0 0 0 0	49 13 16 77 532 Jul-2011 0 0 0 0 0 0	2 2 2 2 0 0 0 0 0 0	1628 5 37 19 126 1455 Aug-2011 0 0 0 0	3 3 2 1 1 1 3 3 3 0 0 0 0 0 0 0	1536 119 9 22 93 1116 Sep-2011	5 6 6 0 0 0 0 0	1521
Average Number of Days from Initial Inspection Request (act. 110) to Closing Cases closed Average Number of Days from Initial Inspection Request (act. 110) to Initial Assessment (act. 107) / # of cases Average Number of Days from Initial Assessment (act. 107) to Title Search (act. N5) / # of cases Average Number of Days from Title Search (act. N5) to NOV Mailed (act.119) / # of cases Average Number of Days from NOV Mailed (act.119) to Hearing (act. 66/52B) / # of cases Average Number of Days from Hearing (act. 66/52B) to Case Closed / # of cases COMMERCIAL NO INJUNCTION (COUNTY PROPERTIES) Average Number of Days from Initial Inspection Request (act. 110) to Closing Cases closed Average Number of Days from Initial Inspection Request (act. 110) to Closing Cases closed Average Number of Days from Initial Inspection Request (act. 110) to Initial Assessment (act. 107) / # of cases Average Number of Days from Initial Assessment (act. 107) to Title Search (act. N5) / # of cases Average Number of Days from Title Search (act. N5) to NOV Mailed (act.119) / # of cases Average Number of Days from Title Search (act. N5) to NOV Mailed (act.119) / # of cases	0 0 0 0 0 0 0 0 0 0 0 0 0 0 0 0 0 0 0	0 0 0 0 0 0 0 0 0 0 0 0 0 0 0 0 0 0 0 0	2 Nov	0 0 0 0 0 0 65 1 13352 1 7-2010 0 0 0 0 0 0 0 0 0 0 0 0 0 0 0 0 0 0	105 28 38 134 179 Dec-2: 0 39 0 0 0 0	1 1 0 0 0 0 0 0 0	5 66 34 54 1248 Jan-2011 0 0 0	2 3 3 0 0 0	0 14 27 103 574 Feb-2011 0 79 0 0 0	1 1 0 0 0 0 0	1 19 59 83 1034 Mar-2011 0 1765 600 0 0 0 0	1 1 0 0 0	3 4 53 92 878 Apr-2011 0 0 0 0 0 0 0 0 0 0 0 0 0 0 0 0 0 0	0 0 0 0 0	96 2 0 0 0 0 233 2 1482 2 1077 44 44 44 3 44 173 44	. 94 . 4 . 2 . 6 . 7 . 7 . Jun 8 . 6 . 8 . 6 . 7 . 7 . 7 . 7 . 7 . 7 . 7 . 7 . 7 . 7	4 3 4 3 2 3 4 3 3 11 3 2011 0 0 0 0 0 0 0 0 0 0 0 0 0 0 0 0 0	49 13 16 77 532 Jul-2011 0 0 0 0 0 0	2 2 2 2 0 0 0 0 0 0	1628 5 37 19 126 1455 Aug-2011 0 0 0 0 0	3 3 3 2 2 1 1 1 3 3 3 3 3 3 4 4 4 4 4 4 4 4 4 4 4	1536 119 9 22 93 1116 Sep-2011 0 0 0 0	5 6 6 0 0 0 0 0	1521
Average Number of Days from Initial Inspection Request (act. 110) to Closing Cases closed Average Number of Days from Initial Assessment (act. 107) /# of cases Average Number of Days from Initial Assessment (act. 107) to Title Search (act. N5) /# of cases Average Number of Days from Title Search (act. N5) to NOV Mailed (act.119) /# of cases Average Number of Days from NOV Mailed (act.119) to Hearing (act. 66/52B) /# of cases Average Number of Days from Hearing (act. 66/52B) to Case Closed /# of cases COMMERCIAL NO INJUNCTION (COUNTY PROPERTIES) Average Number of Days from Initial Inspection Request (act. 110) /# of cases Average Number of Days from Initial Inspection Request (act. 110) to Closing Cases closed Average Number of Days from Initial Inspection Request (act. 110) to Initial Assessment (act. 107) /# of cases Average Number of Days from Initial Assessment (act. 107) to Title Search (act. N5) /# of cases Average Number of Days from Title Search (act. N5) to NOV Mailed (act.119) /# of cases Average Number of Days from NOV Mailed (act.119) to Hearing (act. 66/52B) /# of cases Average Number of Days from NOV Mailed (act.119) to County Properties) Average Number of Days from Intake (open date) to Initial Inspection Request (act. 110) /# of cases	0 0 0 0 0 0 0 0 0 0 0 0 0 0 0 0 0 0 0	0 0 0 0 0 0 0 0 0 0 0 0 0 0 0 0 0 0 0 0	2 Nov	0 0 0 0 0 0 65 1 13352 1 7-2010 0 0 0 0 0 0 0 0 0 0 0 0 0 0 0 0 0 0	105 28 38 134 179 Dec-20 0 0 0 0 Dec-20	1 1 0 0 0 0	5 66 34 54 1248 Jan-2011 0 0 0 0 0 0 Jan-2011	2 3 3 0 0 0	0 14 27 103 574 Feb-2011 0 79 0 0 0 0 Feb-2011	1 1 0 0 0 0 0	1 19 59 83 1034 Mar-2011 0 1765 600 0 0 0 0	1 1 0 0 0	3 4 53 92 878 Apr-2011 0 0 0 0 0 0 0 0 0 0 0 0 0 0 0 0 0 0	0 0 0 0 0	96 2 0 0 0 0 233 2 1482 2 1077 44 44 44 3 44 173 44	9	34 3 3 4 3 3 2 3 3 4 1 3 3 2 2 1 1 3 2 2 2 1 1 1 3 2 2 2 1 1 1 3 2 2 2 1 1 1 1	49 13 16 77 532 Jul-2011 0 0 0 0 Jul-2011	2 2 2 2 0 0 0 0 0 0 0	5 37 19 126 1455 Aug-2011 0 0 0 0 Aug-2011	3 3 3 2 2 1 1 1 1 3 3 3 3 3 3 3 3 3 3 3	1536 119 9 22 93 1116 Sep-2011 0 0 0 0	5 6 6 0 0 0 0 0	1521
Average Number of Days from Initial Inspection Request (act. 110) to Closing Cases closed Average Number of Days from Initial Assessment (act. 107) /# of cases Average Number of Days from Initial Assessment (act. 107) to Title Search (act. N5) /# of cases Average Number of Days from Title Search (act. N5) to NOV Mailed (act.119) /# of cases Average Number of Days from NOV Mailed (act.119) to Hearing (act. 66/52B) /# of cases Average Number of Days from Hearing (act. 66/52B) to Case Closed /# of cases COMMERCIAL NO INJUNCTION (COUNTY PROPERTIES) Average Number of Days from Initial Inspection Request (act. 110) to Closing Cases closed Average Number of Days from Initial Inspection Request (act. 110) to Initial Assessment (act. 107) /# of cases Average Number of Days from Initial Assessment (act. 107) to Title Search (act. N5) /# of cases Average Number of Days from Initial Assessment (act. N5) to NOV Mailed (act.119) /# of cases Average Number of Days from NOV Mailed (act.119) to Hearing (act. 66/52B) /# of cases Average Number of Days from Hearing (act. 66/52B) to Case Closed /# of cases Average Number of Days from Hearing (act. 66/52B) to Case Closed /# of cases Average Number of Days from Initial Inspection Request (act. 110) to Closing Cases Communities of Days from Initial Inspection Request (act. 110) to Closing Cases Closed Average Number of Days from Initial Inspection Request (act. 110) to Closing Cases closed Average Number of Days from Initial Inspection Request (act. 110) to Initial Assessment (act. 107) /# of Cases	0 0 0 0 0 0 0 0 0 0 0 0 0 0 0 0 0 0 0	0 0 0 0 0 0 0 0 0 0 0 0 0 0 0 0 0 0 0 0	2 Nov	0 0 0 0 0 65 1 3352 1 12010 0 0 0 0 0 0 0 0 0 0 0 0 0 0 0 0 0 0	105 28 38 134 179 Dec-2: 0 39 0 0 0 Dec-2: 0 0 0 0	1 1 0 0 0 0	5 66 34 54 1248 Jan-2011 0 0 0 0 0 0 0 0 0	2 3 3 0 0 0	0 14 27 103 574 Feb-2011 0 79 0 0 0 0 Feb-2011	1 1 0 0 0 0 0	1 19 19 59 83 1034 Mar-2011 0 1765 600 0 0 0 0 Mar-2011 0 0	1 1 0 0 0	3 4 53 92 878 Apr-2011 0 0 0 0 0 0 0 0 0 0 0 0 0 0 0 0 0 0	0 0 0 0 0	96 2 0 0 0 0 0 233 2 14482 2 1 1077 44 44 3 44 173 44 48 807 44 10 0 0 0 0 0 0 0		34 3 3 4 3 3 2 3 3 4 1 3 3 2 2 1 1 3 2 2 2 1 1 1 3 2 2 2 1 1 1 3 2 2 2 1 1 1 1	49 13 16 77 532 Jul-2011 0 0 0 Jul-2011 0 Jul-2011	2 2 2 2 2 0 0 0 0 0 0 0 0 0 0 0 0 0 0 0	5 37 19 126 1455 Aug-2011 0 0 0 Aug-2011 0 0 0 0 0 0 0 0 0 0 0 0 0 0 0 0 0 0	3 3 2 1 1 1 1 3 3 3 0 0 0 0 0 0 0 0 0	1536 119 9 22 93 1116 Sep-2011 0 0 0 0	5 6 6 6 0 0 0 0 0 0	1521
Average Number of Days from Initial Inspection Request (act. 110) to Closing Cases closed Average Number of Days from Initial Inspection Request (act. 110) to Initial Assessment (act. 107) /# of cases Average Number of Days from Initial Assessment (act. 107) to Title Search (act. N5) /# of cases Average Number of Days from Title Search (act. N5) to NOV Mailed (act.119) /# of cases Average Number of Days from NOV Mailed (act.119) to Hearing (act. 66/52B) /# of cases Average Number of Days from Hearing (act. 66/52B) to Case Closed /# of cases COMMERCIAL NO INJUNCTION (COUNTY PROPERTIES) Average Number of Days from Initial Inspection Request (act. 110) /# of cases Average Number of Days from Initial Inspection Request (act. 110) to Closing Cases closed Average Number of Days from Initial Inspection Request (act. 110) to Initial Assessment (act. 107) /# of cases Average Number of Days from Initial Assessment (act. 107) to Title Search (act. N5) /# of cases Average Number of Days from Title Search (act. N5) to NOV Mailed (act.119) /# of cases Average Number of Days from NOV Mailed (act.119) to Hearing (act. 66/52B) /# of cases Average Number of Days from Hearing (act. 66/52B) to Case Closed /# of cases COMMERCIAL WITH INJUNCTION (COUNTY PROPERTIES) Average Number of Days from Initial Inspection Request (act. 110) /# of cases Average Number of Days from Initial Inspection Request (act. 110) to Closing Cases closed Average Number of Days from Initial Inspection Request (act. 110) to Initial Assessment (act. 107) /# of cases	0 0 0 0 0 0 0 0 0 0 0 0 0 0 0 0 0 0 0	0 0 0 0 0 0 0 0 0 0 0 0 0 0 0 0 0 0 0 0	22 Nov	0 0 0 0 0 0 65 1 1 7-2010 0 0 0 0 0 0 0 0 0 0 0 0 0 0 0 0 0 0	105 28 38 134 179 Dec-2: 0 39 0 0 0 0 Dec-2: 0 0 0 0	1 1 0 0 0 0	5 66 34 54 1248 Jan-2011 0 0 0 0 0 0 0 0 0	2 3 3 0 0 0	0 14 27 103 574 Feb-2011 0 79 0 0 0 0 Feb-2011	1 1 0 0 0 0 0	1 1 19 59 83 1034 Mar-2011 0 1765 600 0 0 0 0 0 0 0 0 0 0 0 0 0 0 0 0 0	1 1 1 0 0 0	3 4 53 92 878 Apr-2011 0 0 0 0 Apr-2011 0 0 0 0 0 0 0 0 0 0 0 0 0 0 0 0 0 0	0 0 0 0 0	96 2 0 0 0 0 0 233 2 14482 2 1 1077 44 44 3 44 173 44 48 807 44 10 0 0 0 0 0 0 0		34 3 3 4 3 3 2 3 4 4 3 3 11 3 2011 0 0 0 0 0 0 0 0 0 0 0 0 0 0 0 0 0	49 13 16 77 532 Jul-2011 0 0 0 0 Jul-2011 0 0 0 0 0 0 0 0 0 0 0 0 0 0 0 0 0 0	2 2 2 2 2 2 2 2 2 2 2 2 2 2 2 2 2 2 2	1628 5 37 19 126 1455 Aug-2011 0 0 0 Aug-2011 0 0 0 0 0 0 0 0 0 0 0 0 0 0 0 0 0 0	3 3 2 1 1 1 1 3 3 3 0 0 0 0 0 0 0 0 0 0 0 0 0	1536 119 9 22 93 1116 Sep-2011 0 0 0 0	5 6 6 6 0 0 0 0 0 0 0 0 0 0 0 0 0 0 0 0	1521
Average Number of Days from Initial Inspection Request (act. 110) to Closing Cases closed Average Number of Days from Initial Assessment (act. 107) /# of cases Average Number of Days from Initial Assessment (act. 107) to Title Search (act. N5) /# of cases Average Number of Days from Title Search (act. N5) to NOV Mailed (act.119) /# of cases Average Number of Days from NOV Mailed (act.119) to Hearing (act. 66/52B) /# of cases Average Number of Days from Hearing (act. 66/52B) to Case Closed /# of cases COMMERCIAL NO INJUNCTION (COUNTY PROPERTIES) Average Number of Days from Initial Inspection Request (act. 110) /# of cases Average Number of Days from Initial Inspection Request (act. 110) to Closing Cases closed Average Number of Days from Initial Inspection Request (act. 110) to Initial Assessment (act. 107) /# of cases Average Number of Days from Initial Assessment (act. 107) to Title Search (act. N5) /# of cases Average Number of Days from Title Search (act. N5) to NOV Mailed (act.119) /# of cases Average Number of Days from NOV Mailed (act.119) to Hearing (act. 66/52B) /# of cases Average Number of Days from Hearing (act. 66/52B) to Case Closed /# of cases COMMERCIAL WITH INJUNCTION (COUNTY PROPERTIES) Average Number of Days from Initial Inspection Request (act. 110) /# of cases Average Number of Days from Initial Inspection Request (act. 110) to Closing Cases closed Average Number of Days from Initial Inspection Request (act. 110) to Closing Cases closed Average Number of Days from Initial Inspection Request (act. 110) to Initial Assessment (act. 107) /# of cases Average Number of Days from Initial Inspection Request (act. 110) to Closing Cases closed Average Number of Days from Initial Inspection Request (act. 110) to Closing Cases closed Average Number of Days from Initial Inspection Request (act. 110) to Title Search (act. N5) /# of cases	0 0 0 0 0 0 0 0 0 0 0 0 0 0 0 0 0 0 0	0 0 0 0 0 0 0 0 0 0 0 0 0 0 0 0 0 0 0 0	Nov Nov	0 0 0 0 0 65 1 1	1050 288 388 388 388 388 388 389 399 399 399 3	2 1 1 1 1 1 3 3 3 3 3 3 3 3 3 3 3 3 3 3	5 66 34 54 1248 Jan-2011 0 0 0 0 0 0 0 0 0 0 0 0 0 0 0 0 0 0	2 3 3 3 0 0 0 0 0 0 0 0	0 14 27 103 574 Feb-2011 0 0 0 0 Feb-2011 0 0 0 0 0	1 1 0 0 0 0 0 0 0 0 0 0 0 0 0 0 0 0 0 0	1 19 59 83 1034 Mar-2011 0 1765 600 0 0 0 0 0 0 0 0 0 0 0 0 0 0 0 0 0	1 1 0 0 0 0	3 4 53 92 878 Apr-2011 0 0 0 0 0 0 0 0 0 0 0 0 0 0 0 0 0 0	0 0 0 0 0 0 0 0 0 0 0 0 0 0 0 0 0 0 0 0	96 2 0 0 0 233 2 1482 2 1492 4 3 44 3 44 173 44 807 44		17 3 4 3 4 3 4 3 2 3 11 3 11 3 11 3 10 0 0 0 0 0 0 0 0 0 0 0 0 0 0 0 0 0 0	49 13 16 77 532 Jul-2011 0 0 0 0 Jul-2011 0 0 0 0 0 0 0 0 0 0 0 0 0 0 0 0 0 0	2 2 2 2 2 2 2 2 2 2 2 2 2 2 2 2 2 2 2	5 37 19 126 1455 Aug-2011 0 0 0 Aug-2011 0 0 0 0 0 0 0 0 0 0 0 0 0 0 0 0 0 0	3 3 2 1 1 1 1 1 3 3 3 3 0 0 0 0 0 0 0 0	1536 119 9 22 93 1116 Sep-2011 0 0 0 Sep-2011 0 0 0 0 0 0 0 0 0 0 0 0 0 0 0 0 0 0	5 6 6 6 0 0 0 0 0 0 0 0 0 0 0 0 0 0 0 0	1521
Average Number of Days from Initial Inspection Request (act. 110) to Closing Cases closed Average Number of Days from Initial Assessment (act. 107) /# of cases Average Number of Days from Initial Assessment (act. 107) to Title Search (act. N5) /# of cases Average Number of Days from Title Search (act. N5) to NOV Mailed (act.119) /# of cases Average Number of Days from NOV Mailed (act.119) to Hearing (act. 66/52B) /# of cases Average Number of Days from Hearing (act. 66/52B) to Case Closed /# of cases COMMERCIAL NO INJUNCTION (COUNTY PROPERTIES) Average Number of Days from Initial Inspection Request (act. 110) /# of cases Average Number of Days from Initial Inspection Request (act. 110) to Closing Cases closed Average Number of Days from Initial Inspection Request (act. 110) to Initial Assessment (act. 107) /# of cases Average Number of Days from Initial Assessment (act. 107) to Title Search (act. N5) /# of cases Average Number of Days from Title Search (act. N5) to NOV Mailed (act.119) /# of cases Average Number of Days from NOV Mailed (act.119) to Hearing (act. 66/52B) /# of cases Average Number of Days from Hearing (act. 66/52B) to Case Closed /# of cases COMMERCIAL WITH INJUNCTION (COUNTY PROPERTIES) Average Number of Days from Initial Inspection Request (act. 110) /# of cases Average Number of Days from Initial Inspection Request (act. 110) to Closing Cases closed Average Number of Days from Initial Inspection Request (act. 110) to Initial Assessment (act. 107) /# of cases Average Number of Days from Initial Inspection Request (act. 110) to Initial Assessment (act. 107) /# of cases Average Number of Days from Initial Inspection Request (act. 110) to Initial Assessment (act. 107) /# of cases Average Number of Days from Initial Assessment (act. 107) to Title Search (act. N5) /# of cases Average Number of Days from Initial Assessment (act. 107) to Title Search (act. N5) /# of cases	0 0 0 0 0 0 0 0 0 0 0 0 0 0 0 0 0 0 0	0 0 0 0 0 0 0 0 0 0 0 0 0 0 0 0 0 0 0 0	Nov Nov	0 0 0 0 0 0 65 1 1 7-2010 0 0 0 0 0 0 0 0 0 0 0 0 0 0 0 0 0 0	105 28 38 134 179 Dec-2: 0 39 0 0 0 0 Dec-2: 0 0 0 0	2 2 1 1 1 1 1 3 3 3 3 3 3 3 3 3 3 3 3 3	5 66 34 54 1248 Jan-2011 0 0 0 0 0 0 0 0 0	2 3 3 0 0 0	0 14 27 103 574 Feb-2011 0 79 0 0 0 0 Feb-2011 0 0 0 0	1 1 0 0 0 0 0	1 1 19 59 83 1034 Mar-2011 0 1765 600 0 0 0 0 0 0 0 0 0 0 0 0 0 0 0 0 0	1 1 0 0 0 0 0 0 0 0 0 0 0 0 0 0 0 0 0 0	3 4 53 92 878 Apr-2011 0 0 0 0 0 0 0 0 0 0 0 0 0 0 0 0 0 0	0 0 0 0 0	96 2 0 0 0 0 0 233 2 14482 2 1 1077 44 44 3 44 173 44 48 807 44 10 0 0 0 0 0 0 0		177 3 4 3 4 4 3 4 4 3 2 2 3 11 3 11 3 11 3 11 0 0 0 0 0 0 0 0 0 0 0 0 0 0 0 0 0 0	49 13 16 77 532 Jul-2011 0 0 0 0 Jul-2011 0 0 0 0 0 0 0 0 0 0 0 0 0 0 0 0 0 0	2 2 2 2 2 2 2 2 2 2 2 2 2 2 2 2 2 2 2	1628 5 37 19 126 1455 Aug-2011 0 0 0 Aug-2011 0 0 0 0 0 0 0 0 0 0 0 0 0 0 0 0 0 0	3 3 2 1 1 1 1 1 3 3 3 3 0 0 0 0 0 0 0 0 0 0 0	1536 119 9 22 93 1116 Sep-2011 0 0 0 0	5 6 6 0 0 0 0 0 0 0 0 0 0 0 0 0 0 0 0 0	1521
Average Number of Days from Initial Inspection Request (act. 110) to Closing Cases closed Average Number of Days from Initial Assessment (act. 107) /# of cases Average Number of Days from Initial Assessment (act. 107) to Title Search (act. N5) /# of cases Average Number of Days from Title Search (act. N5) to NOV Mailed (act.119) /# of cases Average Number of Days from NOV Mailed (act.119) to Hearing (act. 66/52B) /# of cases Average Number of Days from Hearing (act. 66/52B) to Case Closed /# of cases COMMERCIAL NO INJUNCTION (COUNTY PROPERTIES) Average Number of Days from Initial Inspection Request (act. 110) /# of cases Average Number of Days from Initial Inspection Request (act. 110) to Closing Cases closed Average Number of Days from Initial Inspection Request (act. 110) to Initial Assessment (act. 107) /# of cases Average Number of Days from Initial Assessment (act. 107) to Title Search (act. N5) /# of cases Average Number of Days from Title Search (act. N5) to NOV Mailed (act.119) /# of cases Average Number of Days from NOV Mailed (act.119) to Hearing (act. 66/52B) /# of cases Average Number of Days from Hearing (act. 66/52B) to Case Closed /# of cases COMMERCIAL WITH INJUNCTION (COUNTY PROPERTIES) Average Number of Days from Initial Inspection Request (act. 110) /# of cases Average Number of Days from Initial Inspection Request (act. 110) to Closing Cases closed Average Number of Days from Initial Inspection Request (act. 110) to Closing Cases closed Average Number of Days from Initial Inspection Request (act. 110) to Initial Assessment (act. 107) /# of cases Average Number of Days from Initial Inspection Request (act. 110) to Closing Cases closed Average Number of Days from Initial Inspection Request (act. 110) to Closing Cases closed Average Number of Days from Initial Inspection Request (act. 110) to Title Search (act. N5) /# of cases	0 0 0 0 0 0 0 0 0 0 0 0 0 0 0 0 0 0 0	0 0 0 0 0 0 0 0 0 0 0 0 0 0 0 0 0 0 0	Nov	0 0 0 0 0 65 1 1	100 100 100 100 100 100 100 100 100 100	2 1 1 1 1 1 3 3 3 3 3 3 3 3 3 3 3 3 3 3	5 66 34 54 1248 Jan-2011 0 0 0 0 0 0 0 0 0 0 0 0 0 0 0 0 0 0	2 3 3 3 0 0 0 0 0 0 0 0	0 14 27 103 574 Feb-2011 0 0 0 0 Feb-2011 0 0 0 0 0	1 1 0 0 0 0 0 0 0 0 0 0 0 0 0 0 0 0 0 0	1 19 59 83 1034 Mar-2011 0 1765 600 0 0 0 0 0 0 0 0 0 0 0 0 0 0 0 0 0	1 1 0 0 0 0	3 4 4 53 92 878 Apr-2011 0 0 0 0 Apr-2011 0 0 0 0 0 0 0 0 0 0 0 0 0 0 0 0 0 0	0 0 0 0 0 0 0 0 0 0 0 0 0 0 0 0 0 0 0 0	96 2 0 0 0 233 2 1482 2 1492 4 3 44 3 44 173 44 807 44		17 3 4 3 4 3 4 3 4 3 4 3 1 3 2 0 1 1 0 0 0 0 0 0 0 0 0 0 0 0 0 0 0 0 0	49 13 16 77 532 Jul-2011 0 0 0 0 Jul-2011 0 0 0 0 0 0 0 0 0 0 0 0 0 0 0 0 0 0	2 2 2 2 2 2 2 2 2 2 2 2 2 2 2 2 2 2 2	5 37 19 126 1455 Aug-2011 0 0 0 Aug-2011 0 0 0 0 0 0 0 0 0 0 0 0 0 0 0 0 0 0	3 3 3 1 1 1 1 1 3 3 3 0 0 0 0 0 0 0 0 0	1536 119 9 22 93 1116 Sep-2011 0 0 0 Sep-2011 0 0 0 0 0 0 0 0 0 0 0 0 0 0 0 0 0 0	5 6 6 6 0 0 0 0 0 0 0 0 0 0 0 0 0 0 0 0	1521

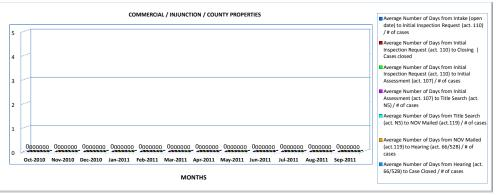












RESULATION HAVE STRUMARDINES STPTMEND IT 2010-2011 Usade Brackets