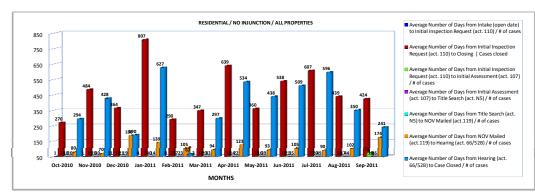
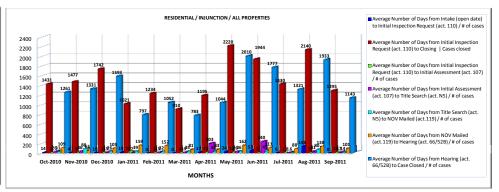
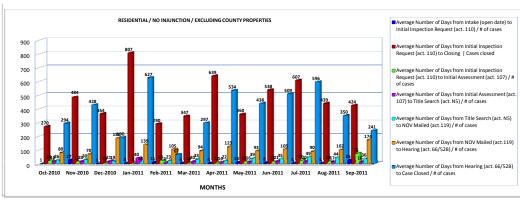
## MIAMI-DADE COUNTY BUILDING AND NEIGHBORHOOD COMPLIANCE DEPARTMENT

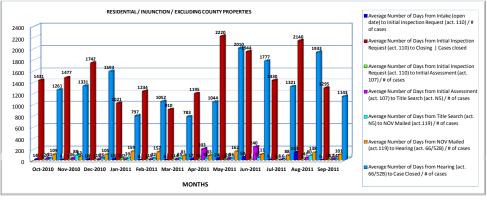
UNSAFE STRUCTURES MEASURES Fiscal Year 2010-2011

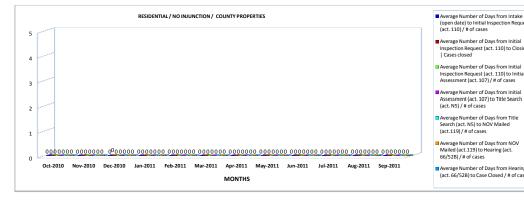
	UNDAFE STRUCTURES WEASURES FISCAL TEAL ZUTO-																										
RESIDENTIAL NO INJUNCTION (ALL PROPERTIES)	Oct-2010		Nov-2010		Dec-2010		Jan-2011		Feb-2011		Mar-2011		Apr-2011		May-201	1	Jun-2011		Jul-20	11	Aug-	2011	S	Sep-2011		YTD TOTAL	
Average Number of Days from Intake (open date) to Initial Inspection Request (act. 110) / # of cases	1	19	27	8	1	9	3	2	11	6	4	6	4	18	13	16	8	12	3	12	2 3	3	13	25	9	8	130
Average Number of Days from Initial Inspection Request (act. 110) to Closing   Cases closed	270	19	484	8	364	9	807	2	290	6	347	6	639	18	360	16	538	12	607	12	43	39	13	424	9	448	130
Average Number of Days from Initial Inspection Request (act. 110) to Initial Assessment (act. 107) / # of cases	24	15	15	8	10	9	3	1	23	5	10	6	12	18	15	11	15	10	27	10	1	8	13	75	9	21	115
Average Number of Days from Initial Assessment (act. 107) to Title Search (act. N5) / # of cases	18	15	20	8	21	9	40	1	7	5	20	6	14	18	16	11	21	9	20	9	1	7	13	16	9	17	113
Average Number of Days from Title Search (act. N5) to NOV Mailed (act.119) / # of cases	26	16	30	8	19	9	14	2	23	5	33	5	22	18	39	11	35	9	49	9	4	4	13	36	8	32	113
Average Number of Days from NOV Mailed (act.119) to Hearing (act. 66/52B) / # of cases	80	7	70	5	186	7	139	2	105	2	94	3	123	16	93	8	105	9	90	9	10	02	9	174	6	113	83
Average Number of Days from Hearing (act. 66/52B) to Case Closed / # of cases	294	7	428	5	190	7	627	2	67	2	297	3	534	16	438	8	509	9	596	9	35	50	9	241	6	414	83
RESIDENTIAL WITH INJUNCTION (ALL PROPERTIES)	Oct-2010		Nov-2010		Dec-2010		Jan-2011		Feb-2011		Mar-2011		Apr-2011		May-201	1	Jun-2011		Jul-20	11	Aug-	2011	S	Sep-2011		YTD TOTAL	
Average Number of Days from Intake (open date) to Initial Inspection Request (act. 110) / # of cases	14	9	4	2	10	6	19	1	0	2	0	3	17	8	24	5	53	6	6	2	14	43	5	0	3	29	52
Average Number of Days from Initial Inspection Request (act. 110) to Closing   Cases closed	1431	9	1477	2	1742	6	1021	1	1234	2	910	3	1195	8	2220	5	1944	6	1430	) 2	21	40	5	1295	3	1582	52
Average Number of Days from Initial Inspection Request (act. 110) to Initial Assessment (act. 107) / # of cases		8	9	1	2	4	19	1	3	2	4	3	15	8	12	4	5	5	1	2		5	3	13	3	7	44
Average Number of Days from Initial Assessment (act. 107) to Title Search (act. N5) / # of cases	26	6	36	1	19	2	7	1	15	1	14	2	203	7	26	2	240	4	8	1	4		1	17	2	93	30
Average Number of Days from Title Search (act. N5) to NOV Mailed (act.119) / # of cases	31	6	88	1	26	2	39	1	32	1	35	2	35	6	36	2	45	3	6	1	8		1	14	2	36	28
Average Number of Days from NOV Mailed (act.119) to Hearing (act. 66/52B) / # of cases	109	8	63	2	105	6	159	1	152	2	81	3	83	8	162	4	111	5	88	2	13		5	101	2	110	48
Average Number of Days from Hearing (act. 66/52B) to Case Closed / # of cases	1261	9	1331	2	1593	6	797	1	1052	2	783	3	1044	8	2010	5	1777	6	1321		19	33	5	1143	3	1416	52
RESIDENTIAL NO INJUNCTION (EXCLUDING COUNTY PROPERTIES)	Oct-2010		Nov-2010		Dec-2010		Jan-2011		Feb-2011		Mar-2011		Apr-2011	$\Box$	May-201	1	Jun-2011		Jul-20	11	Aug-	2011	S	Sep-2011		TOTAL	
Average Number of Days from Intake (open date) to Initial Inspection Request (act. 110) / # of cases	1	19	27	8	1	9	3	2	11	6	4	6	4	18	13	16	8	12	3	12	2 3	3	13	25	9	8	130
Average Number of Days from Initial Inspection Request (act. 110) to Closing   Cases closed	270	19	484	8	364	9	807	2	290	6	347	6	639	18	360	16	538	12	607	12	2 43	39	13	424	9	448	130
Average Number of Days from Initial Inspection Request (act. 110) to Initial Assessment (act. 107) / # of cases	24	15	15	8	10	9	3	1	23	5	10	6	12	18	15	11	15	10	27	10	1	8	13	75	9	21	115
Average Number of Days from Initial Assessment (act. 107) to Title Search (act. N5) / # of cases	18	15	20	8	21	9	40	1	7	5	20	6	14	18	16	11	21	9	20	9	1	7	13	16	9	17	113
Average Number of Days from Title Search (act. N5) to NOV Mailed (act.119) / # of cases	26	16	30	8	19	9	14	2	23	5	33	5	22	18	39	11	35	9	49	9	4	4	13	36	8	32	113
Average Number of Days from NOV Mailed (act.119) to Hearing (act. 66/52B) / # of cases	80	7	70	5	186	7	139	2	105	2	94	3	123	16	93	8	105	9	90	9	10	02	9	174	6	113	83
Average Number of Dave from Heaving (-+ CO/FOD) +- C Ol (# -f		7									297	3	534	16	438	8	509	9	596		35	E0.	9	241	6	414	83
Average Number of Days from Hearing (act. 66/52B) to Case Closed / # of cases	294	7	428	5	190	7	627	2	67	2	297	3	334	10	438	8	309	9	330	9		50					- 00
Average Number of Days from Hearing (act. 66/52B) to Case Closed / # of cases  RESIDENTIAL WITH INJUNCTION (EXCLUDING COUNTY PROPERTIES)	294 Oct-2010	7	428 Nov-2010	5	190 Dec-2010	7	627 Jan-2011	2	67 Feb-2011	2	297 Mar-2011	3	Apr-2011	10	438 May-201	1 8	Jun-2011	,	Jul-20		Aug-		S	Sep-2011		YTD TOTAL	
RESIDENTIAL WITH INJUNCTION (EXCLUDING COUNTY PROPERTIES)		9		2		6	•	1	•	2		3		8		5		6				2011	5	Sep-2011 0	3	YID	52
RESIDENTIAL WITH INJUNCTION (EXCLUDING COUNTY PROPERTIES)  Average Number of Days from Intake (open date) to Initial Inspection Request (act. 110) / # of cases	Oct-2010	9 9		2 2	Dec-2010	6	Jan-2011	1 1	Feb-2011	2 2	Mar-2011	3 3	Apr-2011	8 8	May-201 24	5 5	Jun-2011	6 6	Jul-20	11 2	Aug-	-2011 43	5 5	Sep-2011 0	3	YTD TOTAL	52 52
RESIDENTIAL WITH INJUNCTION (EXCLUDING COUNTY PROPERTIES)	Oct-2010	9	Nov-2010 4	2 2	Dec-2010	6 6	Jan-2011 19	1 1	Feb-2011	2	Mar-2011 0	3	Apr-2011	8	May-201	5	Jun-2011 53	6	<i>Jul-20</i>	11 2	Aug-	-2011 43	5 5	0 1295	3	YID TOTAL 29	52 52
RESIDENTIAL WITH INJUNCTION (EXCLUDING COUNTY PROPERTIES)  Average Number of Days from Intake (open date) to Initial Inspection Request (act. 110) / # of cases	14 1431	9 9	Nov-2010 4	2 2	Dec-2010	6 6	Jan-2011 19	1 1 1	Feb-2011	2	Mar-2011 0	3	Apr-2011	8	May-201 24	5	Jun-2011 53	6	<i>Jul-20</i>	11 2	Aug-	-2011 43	5 5	Sep-2011 0	3 3	YID TOTAL 29	52 52 44
RESIDENTIAL WITH INJUNCTION (EXCLUDING COUNTY PROPERTIES)  Average Number of Days from Intake (open date) to Initial Inspection Request (act. 110) / # of cases  Average Number of Days from Initial Inspection Request (act. 110) to Closing   Cases closed	14 1431	9 9 8 6	Nov-2010 4 1477	2 2 1 1	10 1742	6 6 4 2	Jan-2011 19 1021	1 1 1 1	Feb-2011	2	Mar-2011 0	3	17 1195	8	24 2220	5	Jun-2011 53	6	<i>Jul-20</i>	11 2	Aug-	2011 43 40	5 5 3 1	0 1295	3 3 3 2	YTD TOTAL 29 1582	52 52 52 44
RESIDENTIAL WITH INJUNCTION (EXCLUDING COUNTY PROPERTIES)  Average Number of Days from Intake (open date) to Initial Inspection Request (act. 110) / # of cases  Average Number of Days from Initial Inspection Request (act. 110) to Closing   Cases closed  Average Number of Days from Initial Inspection Request (act. 110) to Initial Assessment (act. 107) / # of cases  Average Number of Days from Initial Assessment (act. 107) to Title Search (act. N5) / # of cases	Oct-2010  14  1431	9 9 8 6 6	4 1477 9	2 2 1 1 1 1	10 1742	6 6 4 2 2	Jan-2011 19 1021	1 1 1 1 1 1	Peb-2011 0 1234	2	Mar-2011 0 910	3 3 3	17 1195	8 8	24 2220	5 5	Jun-2011 53 1944 5	6 6 5	6 1430	11 2	Aug-	2011 43 40 5	5 5 3 1 1 1	0 1295	3	71D TOTAL 29 1582	52 52 52 44 30
RESIDENTIAL WITH INJUNCTION (EXCLUDING COUNTY PROPERTIES)  Average Number of Days from Intake (open date) to Initial Inspection Request (act. 110) / # of cases  Average Number of Days from Initial Inspection Request (act. 110) to Closing   Cases closed  Average Number of Days from Initial Inspection Request (act. 110) to Initial Assessment (act. 107) / # of cases  Average Number of Days from Initial Assessment (act. 107) to Title Search (act. N5) / # of cases  Average Number of Days from Title Search (act. N5) to NOV Mailed (act.119) / # of cases	14 1431 3 26	9 9 8 6 6 8	Nov-2010 4 1477 9 36	2 2 1 1 1 2	10 1742 2 19	6 6 4 2 2	19 1021 19 7	1 1 1 1 1 1	0 1234 3 15	2	0 910 4 14	3 3 3	17 1195 15 203	8 8	24 2220 12 26	5 5	Jun-2011 53 1944 5 240	6 6 5	6 1430 1 8	11 2	Aug- 14 21	43 40 5 11	5 5 3 1 1	0 1295 13 17	3	77D TOTAL 29 1582 7 93	52 52 52 44 30 28
RESIDENTIAL WITH INJUNCTION (EXCLUDING COUNTY PROPERTIES)  Average Number of Days from Intake (open date) to Initial Inspection Request (act. 110) / # of cases  Average Number of Days from Initial Inspection Request (act. 110) to Closing   Cases closed  Average Number of Days from Initial Inspection Request (act. 110) to Initial Assessment (act. 107) / # of cases  Average Number of Days from Initial Assessment (act. 107) to Title Search (act. N5) / # of cases	14 1431 3 26 31	9 9 8 6 6 8 9	9 36 88	2 2 1 1 1 2 2	10 1742 2 19 26	6 6 4 2 2 6 6	19 1021 19 7 39	1 1 1 1 1 1 1 1	0 1234 3 15 32	2	Mar-2011  0  910  4  14  35	3 3 3	Apr-2011 17 1195 15 203 35	8 8	24 2220 12 26 36	5 5	53 1944 5 240 45	6 6 5	6 1430 1 8	2 2 1 1 2	Aug- 14 21 5 4	43 40 5 5 11 60	5 5 5 3 1 1 5 5	0 1295 13 17	3	71D TOTAL 29 1582 7 93 36	52 52 52 44 30 28 49
RESIDENTIAL WITH INJUNCTION (EXCLUDING COUNTY PROPERTIES)  Average Number of Days from Intake (open date) to Initial Inspection Request (act. 110) / # of cases  Average Number of Days from Initial Inspection Request (act. 110) to Closing   Cases closed  Average Number of Days from Initial Inspection Request (act. 110) to Initial Assessment (act. 107) / # of cases  Average Number of Days from Initial Assessment (act. 107) to Title Search (act. N5) / # of cases  Average Number of Days from Title Search (act. N5) to NOV Mailed (act.119) / # of cases  Average Number of Days from NOV Mailed (act.119) to Hearing (act. 66/52B) / # of cases  Average Number of Days from Hearing (act. 66/52B) to Case Closed / # of cases	14 1431 3 26 31 109	9 9 8 6 6 8 9	9 36 88 63	2 2 1 1 1	10 1742 2 19 26 105	6 6 4 2 2 6 6	19 1021 19 7 39 159	1 1 1 1 1 1	9 1234 3 15 32 152	2 2 1 1 2	910 4 14 35	3 3 3 2 2 2 3 3	Apr-2011  17  1195  15  203  35  83	8 8 8 7 6	24 2220 12 26 36	5 5	53 1944 5 240 45	6 6 5	1 8 6 88	2 2 1 1 2	Aug- 14 21 5 4 8	43 40 5 5 11 60 38 33	5 5 5 1 1 1 5 5	0 1295 13 17 14	3 2 2 3	71D TOTAL 29 1582 7 93 36 110	52 52 52 44 30 28 49
RESIDENTIAL WITH INJUNCTION (EXCLUDING COUNTY PROPERTIES)  Average Number of Days from Intake (open date) to Initial Inspection Request (act. 110) / # of cases  Average Number of Days from Initial Inspection Request (act. 110) to Closing   Cases closed  Average Number of Days from Initial Inspection Request (act. 110) to Initial Assessment (act. 107) / # of cases  Average Number of Days from Initial Assessment (act. 107) to Title Search (act. N5) / # of cases  Average Number of Days from Title Search (act. N5) to NOV Mailed (act.119) / # of cases  Average Number of Days from NOV Mailed (act.119) to Hearing (act. 66/52B) / # of cases  Average Number of Days from Hearing (act. 66/52B) to Case Closed / # of cases	14 1431 3 26 31 109 1261	9 9 8 6 6 8 9	9 36 88 63	2 2 1 1 1	10 1742 2 19 26 105 1593	6 6 6 4 2 2 6 6	19 1021 19 7 39 159 797 Jan-2011	1 1 1 1 1 1 1	9 1234 3 15 32 152	2 2 1 1 2	910 4 14 35 81 783	3 3 3 2 2 2 3 3	17 1195 15 203 35 83 1044	8 8 8 7 6	24 2220 12 26 36 162 2010	5 5	53 1944 5 240 45 111	6 6 5	1 8 6 88 1321	2 2 1 1 2	Aug- 14 21 5 4 8 13	43 40 5 5 11 60 38 33	5 5 5 3 1 1 5 5	0 1295 13 17 14	3 2 2 3	71D TOTAL 29 1582 7 93 36 110 1416 71D TOTAL	52 52 52 44 30 28 49 52
RESIDENTIAL WITH INJUNCTION (EXCLUDING COUNTY PROPERTIES)  Average Number of Days from Initake (open date) to Initial Inspection Request (act. 110) / # of cases  Average Number of Days from Initial Inspection Request (act. 110) to Closing   Cases closed  Average Number of Days from Initial Inspection Request (act. 110) to Initial Assessment (act. 107) / # of cases  Average Number of Days from Initial Assessment (act. 107) to Title Search (act. N5) / # of cases  Average Number of Days from Title Search (act. N5) to NOV Mailed (act.119) / # of cases  Average Number of Days from NOV Mailed (act.119) to Hearing (act. 66/52B) / # of cases  Average Number of Days from Hearing (act. 66/52B) to Case Closed / # of cases  RESIDENTIAL NO INJUNCTION (COUNTY PROPERTIES)  Average Number of Days from Intake (open date) to Initial Inspection Request (act. 110) / # of cases	14 1431 3 26 31 109 1261 Oct-2010 0	9 9 8 6 6 8 9	9 36 88 63 1331 Nov-2010	2 2 1 1 1	10 1742 2 19 26 105 1593 Dec-2010	6 6 4 2 2 6 6 6	Jan-2011  19  1021  19  7  39  159  797  Jan-2011	1 1 1 1 1 1 1 1 1 1 1 1 1 1 1 1 1 1 1 1	0 1234 3 15 32 152 1052 Feb-2011	2 2 1 1 2	Mar-2011  0 910  4 14 35 81 783  Mar-2011	3 3 3 2 2 2 3 3	17 1195 15 203 35 83 1044 Apr-2011	8 8 8 7 6	24 2220 12 26 36 162 2010 May-201	5 5	53 1944 5 240 45 111	6 6 5	1 8 6 88 1321 Jul-20	2 2 1 1 2 2 1 2	Aug- 14 21 4 8 13 19 Aug-	2011 43 40 5 11 60 38 33 2011	5 5 5 1 1 5 5 5	0 1295 13 17 14	3 2 2 3	71D TOTAL 29 1582 7 93 36 110 1416 71D TOTAL 0	52 52 52 44 30 28 49 52
RESIDENTIAL WITH INJUNCTION (EXCLUDING COUNTY PROPERTIES)  Average Number of Days from Intake (open date) to Initial Inspection Request (act. 110) / # of cases  Average Number of Days from Initial Inspection Request (act. 110) to Closing   Cases closed  Average Number of Days from Initial Inspection Request (act. 110) to Initial Assessment (act. 107) / # of cases  Average Number of Days from Initial Assessment (act. 107) to Title Search (act. N5) / # of cases  Average Number of Days from Title Search (act. N5) to NOV Mailed (act.119) / # of cases  Average Number of Days from NOV Mailed (act.119) to Hearing (act. 66/52B) / # of cases  Average Number of Days from Hearing (act. 66/52B) to Case Closed / # of cases	14 1431 3 26 31 109 1261	9 9 9 8 6 6 8 9	9 36 88 63	2 2 1 1 1	10 1742 2 19 26 105 1593	6 6 6 2 2 6 6 6 0 0 0	19 1021 19 7 39 159 797 Jan-2011	1 1 1 1 1 1 1 1 1 1 1 1 1 1 1 1 1 1 1 1	9 1234 3 15 32 152	2 2 1 1 2	910 4 14 35 81 783	3 3 3 2 2 2 3 3	17 1195 15 203 35 83 1044	8 8 8 7 6 8 8	24 2220 12 26 36 162 2010	5 5	53 1944 5 240 45 111	6 6 5	1 8 6 88 1321	2 2 1 1 2 2 1 2	Aug- 14 21 5 4 8 13	2011 43 40 5 11 60 38 33 2011	5 5 5 3 1 1 5 5 5	0 1295 13 17 14	3 2 2 3	71D TOTAL 29 1582 7 93 36 110 1416 71D TOTAL	52 52 52 44 30 28 49 52
RESIDENTIAL WITH INJUNCTION (EXCLUDING COUNTY PROPERTIES)  Average Number of Days from Initake (open date) to Initial Inspection Request (act. 110) / # of cases  Average Number of Days from Initial Inspection Request (act. 110) to Closing   Cases closed  Average Number of Days from Initial Inspection Request (act. 110) to Initial Assessment (act. 107) / # of cases  Average Number of Days from Initial Assessment (act. 107) to Title Search (act. N5) / # of cases  Average Number of Days from Title Search (act. N5) to NOV Mailed (act.119) / # of cases  Average Number of Days from NOV Mailed (act.119) to Hearing (act. 66/52B) / # of cases  Average Number of Days from Hearing (act. 66/52B) to Case Closed / # of cases  RESIDENTIAL NO INJUNCTION (COUNTY PROPERTIES)  Average Number of Days from Intake (open date) to Initial Inspection Request (act. 110) / # of cases	14 1431 3 26 31 109 1261 Oct-2010	9 9 9 8 6 6 8 9	9 36 88 63 1331 Nov-2010	2 2 1 1 1	10 1742 2 19 26 105 1593 Dec-2010	6 6 4 2 2 6 6 6	Jan-2011  19  1021  19  7  39  159  797  Jan-2011	1 1 1 1 1 1 1 1 1 0 0 0 0 0 0 0 0 0 0 0	0 1234 3 15 32 152 1052 Feb-2011	2 2 1 1 2	Mar-2011  0 910  4 14 35 81 783  Mar-2011	3 3 3 2 2 2 3 3	17 1195 15 203 35 83 1044 Apr-2011	8 8 8 7 6 8 8	24 2220 12 26 36 162 2010 May-201	5 5	53 1944 5 240 45 111	6 6 5	1 8 6 88 1321 Jul-20	2 2 1 1 2 2 1 2	Aug- 14 21 4 8 13 19 Aug-	2011 43 40 5 11 60 38 33 2011	S 5 5 5 1 1 1 5 5 5 S 0 0 0 0 0 0 0 0 0 0 0 0 0 0 0 0	0 1295 13 17 14	3 2 2 3	71D TOTAL 29 1582 7 93 36 110 1416 71D TOTAL 0	52 52 52 44 30 28 49 52
RESIDENTIAL WITH INJUNCTION (EXCLUDING COUNTY PROPERTIES)  Average Number of Days from Initake (open date) to Initial Inspection Request (act. 110) / # of cases  Average Number of Days from Initial Inspection Request (act. 110) to Closing   Cases closed  Average Number of Days from Initial Inspection Request (act. 110) to Initial Assessment (act. 107) / # of cases  Average Number of Days from Initial Assessment (act. 107) to Title Search (act. N5) / # of cases  Average Number of Days from Title Search (act. N5) to NOV Mailed (act.119) / # of cases  Average Number of Days from NOV Mailed (act.119) to Hearing (act. 66/52B) / # of cases  Average Number of Days from Hearing (act. 66/52B) to Case Closed / # of cases  RESIDENTIAL NO INJUNCTION (COUNTY PROPERTIES)  Average Number of Days from Initial Inspection Request (act. 110) / # of cases  Average Number of Days from Initial Inspection Request (act. 110) to Closing   Cases closed  Average Number of Days from Initial Inspection Request (act. 110) to Initial Assessment (act. 107) / # of cases	14 1431 3 26 31 109 1261 Oct-2010	9 9 9 8 6 6 6 8 9	9 36 88 63 1331 Nov-2010 0	2 2 1 1 1	10 1742 2 19 26 105 1593 Dec-2010 0	6 6 6 4 2 2 6 6 6 0 0 0 0 0 0 0 0 0 0 0 0 0 0 0	19 1021 19 7 39 159 797  Jan-2011	1 1 1 1 1 1 1 1 1 1 1 1 1 1 1 1 1 1 1 1	0 1234 3 15 32 152 1052 Feb-2011	2 2 1 1 2	Mar-2011  0 910  4 14 35 81 783  Mar-2011	3 3 3 2 2 2 3 3	17 1195 15 203 35 83 1044  Apr-2011 0	8 8 8 7 6 8 8	24 2220 12 26 36 162 2010 May-201 0	5 5	53 1944 5 240 45 111	6 6 5	1 8 6 88 1321 Jul-20	2 2 1 1 2 2 1 2	Aug- 14 21 4 8 13 19 Aug-	2011 43 40 5 11 60 38 33 2011	S 5 5 5 5 5 5 5 5 5 5 5 5 5 5 5 5 5 5 5	0 1295 13 17 14	3 2 2 3	71D TOTAL 29 1582 7 93 36 110 1416 71D TOTAL 0	52 52 52 44 30 28 49 52
RESIDENTIAL WITH INJUNCTION (EXCLUDING COUNTY PROPERTIES)  Average Number of Days from Initake (open date) to Initial Inspection Request (act. 110) / # of cases  Average Number of Days from Initial Inspection Request (act. 110) to Closing   Cases closed  Average Number of Days from Initial Inspection Request (act. 110) to Initial Assessment (act. 107) / # of cases  Average Number of Days from Initial Assessment (act. 107) to Title Search (act. N5) / # of cases  Average Number of Days from Title Search (act. N5) to NOV Mailed (act.119) / # of cases  Average Number of Days from NOV Mailed (act.119) to Hearing (act. 66/52B) / # of cases  Average Number of Days from Hearing (act. 66/52B) to Case Closed / # of cases  RESIDENTIAL NO INJUNCTION (COUNTY PROPERTIES)  Average Number of Days from Initial Inspection Request (act. 110) / # of cases  Average Number of Days from Initial Inspection Request (act. 110) to Closing   Cases closed	14 1431 3 26 31 109 1261 0 0	9 9 9 8 6 6 8 9	9 36 88 63 1331 Nov-2010 0	2 2 1 1 1	10 1742 2 19 26 105 1593 Dec-2010 0	6 6 6 2 2 6 6 6	19 1021 19 7 39 159 797  Jan-2011	1 1 1 1 1 1 1 1 1 1 1 1 1 1 1 1 1 1 1 1	0 1234 3 15 32 152 1052 Feb-2011 0 0	2 2 1 1 2	Mar-2011  0 910  4 14 35 81 783  Mar-2011  0 0	3 3 3 2 2 2 3 3	17 1195 15 203 35 83 1044  Apr-2011	8 8 8 8 7 6 6 8 8 8 8 0 0 0 0 0 0 0 0 0 0 0 0 0 0	24 2220 12 26 36 162 2010 May-201 0	5 5	53 1944 5 240 45 111	6 6 5	1 8 6 88 1321 Jul-20	2 2 1 1 1 2 2 1 2 2 1 0 0 0 0 0 0 0 0 0	Aug- 14 21 4 8 13 19 Aug-	43 440 55 1.11 1.10 1.10 1.10 1.10 1.10 1.10	S 5 5 5 5 5 5 5 5 5 5 5 5 5 5 5 5 5 5 5	0 1295 13 17 14	3 2 2 3	71D TOTAL 29 1582 7 93 36 110 1416 71D TOTAL 0	52 52 52 44 30 28 49 52
RESIDENTIAL WITH INJUNCTION (EXCLUDING COUNTY PROPERTIES)  Average Number of Days from Initake (open date) to Initial Inspection Request (act. 110) / # of cases  Average Number of Days from Initial Inspection Request (act. 110) to Closing   Cases closed  Average Number of Days from Initial Inspection Request (act. 110) to Initial Assessment (act. 107) / # of cases  Average Number of Days from Initial Assessment (act. 107) to Title Search (act. N5) / # of cases  Average Number of Days from Title Search (act. N5) to NOV Mailed (act.119) / # of cases  Average Number of Days from NOV Mailed (act.119) to Hearing (act. 66/52B) / # of cases  Average Number of Days from Hearing (act. 66/52B) to Case Closed / # of cases  RESIDENTIAL NO INJUNCTION (COUNTY PROPERTIES)  Average Number of Days from Initial Inspection Request (act. 110) / # of cases  Average Number of Days from Initial Inspection Request (act. 110) to Closing   Cases closed  Average Number of Days from Initial Inspection Request (act. 110) to Initial Assessment (act. 107) / # of cases  Average Number of Days from Initial Assessment (act. 110) to Title Search (act. N5) / # of cases	14 1431 3 26 31 109 1261 0 0	9 9 8 6 6 8 9	9 36 88 63 1331 Nov-2010 0 0 0 0	2 2 1 1 1 1 2 2 2 0 0 0 0 0 0 0 0 0 0 0	10 1742 2 19 26 105 1593 Dec-2010 0 0	2 6 6 0 0	19 1021 19 7 39 159 797 Jan-2011 0 0	111111111111111111111111111111111111111	0 1234 3 15 32 152 1052 Feb-2011 0 0	2 2 1 1 2 2 0 0	Mar-2011  0 910  4 14 35 81 783  Mar-2011  0 0	3 3 3 2 2 2 3 3 3 3 3	17 1195 15 203 35 83 1044  Apr-2011 0 0	8 8 8 7 6 8 8 8	24 2220 12 26 36 162 2010 May-201 0	5 5 5 2 2 4 5 0 0	53 1944 5 240 45 111 1777 Jun-2011 0 0	6 6 6 5 4 4 3 5 6 6 0 0 0 0 0 0 0 0 0 0 0 0 0 0 0 0 0	Jul-20 6 1430 1 8 6 88 1321 Jul-20 0 0 0	2 2 1 1 1 2 2 1 2 2 1 0 0 0 0 0 0 0 0 0	Aug- 14 21 5 4 8 8 11 19 Aug- ((((((((((((((((((((((((((((((((((((	22011 443 440 55 111 100 338 333 333 22011 00 00 00 00 00 00 00 00 00	S 5 5 5 5 5 5 5 5 5 5 5 5 5 5 5 5 5 5 5	0 1295 13 17 14 101 1143 Sep-2011 0	3 2 2 3 3 3 3	71D 70TAL  29  1582  7  93  36  110  1416  YTD  70TAL  0  0	52 52 52 44 49 52 0 0 0 0
RESIDENTIAL WITH INJUNCTION (EXCLUDING COUNTY PROPERTIES)  Average Number of Days from Initake (open date) to Initial Inspection Request (act. 110) / # of cases  Average Number of Days from Initial Inspection Request (act. 110) to Closing   Cases closed  Average Number of Days from Initial Inspection Request (act. 110) to Initial Assessment (act. 107) / # of cases  Average Number of Days from Initial Assessment (act. 107) to Title Search (act. N5) / # of cases  Average Number of Days from Title Search (act. N5) to NOV Mailed (act.119) / # of cases  Average Number of Days from NOV Mailed (act.119) to Hearing (act. 66/52B) / # of cases  Average Number of Days from Hearing (act. 66/52B) to Case Closed / # of cases  RESIDENTIAL NO INJUNCTION (COUNTY PROPERTIES)  Average Number of Days from Initial Inspection Request (act. 110) / # of cases  Average Number of Days from Initial Inspection Request (act. 110) to Closing   Cases closed  Average Number of Days from Initial Inspection Request (act. 110) to Initial Assessment (act. 107) / # of cases  Average Number of Days from Initial Assessment (act. 110) to Title Search (act. N5) / # of cases  Average Number of Days from Initial Assessment (act. N5) to NOV Mailed (act.119) / # of cases	14 1431 3 26 31 109 1261 Oct-2010 0 0 0 0 0 0 0 0 0 0 0 0 0 0 0 0 0 0	9 9 8 6 6 8 9	Nov-2010  4 1477  9 36 88 63 1331 Nov-2010 0 0 0 0	2 2 1 1 1 1 2 2 2 0 0 0 0 0 0 0 0 0 0 0	10 1742 2 19 26 105 1593 Dec-2010 0 0	2 6 6 0 0	Jan-2011  19  1021  19  7  39  159  797  Jan-2011  0  0  0  0  0	1 1 1 1 1 1 1 1 1 1 1 1 1 1 1 1 1 1 1	Feb-2011	2 2 1 1 2 2 0 0	Mar-2011  0 910  4 14 35 81 783 Mar-2011  0 0 0 0	3 3 3 2 2 2 3 3 3 3 3	Apr-2011 17 1195 15 203 35 83 1044 Apr-2011 0 0 0 0	8 8 8 7 6 8 8 8	24 2220 12 26 36 162 2010 0 0 0 0 0 0 0 0 0 0 0 0 0 0 0 0 0	5 5 5 4 2 2 4 5 0 0 0 0 0 0	53 1944 5 240 45 111 1777 0 0 0 0 0 0 0	6 6 6 5 4 4 3 5 6 6 0 0 0 0 0 0 0 0 0 0 0 0 0 0 0 0 0	1 1436 1 1436 1 1 8 8 8 8 1321 1 3 1 1 2 1 1 1 1 1 1 1 1 1 1 1 1 1 1 1	2 2 1 1 1 2 2 1 2 2 1 0 0 0 0 0 0 0 0 0	Aug- 14 21 21 4 4 8 8 11 11 11 11 11 11 11 11 11 11 11 11 11	22011 443 440 5 5 111 100 338 333 333 22011 0 0 0 0 0 0 0 0 0 0 0 0 0	\$ 5 5 5 5 5 5 5 5 5 5 5 5 5 5 5 5 5 5 5	0 1295 13 17 14 101 1143 Sep-2011 0	3 2 2 3 3 3 3	77D TOTAL 29 1582 7 93 36 110 1416 YID TOTAL 0 0	52 52 52 52 44 30 28 49 52 0 0 0
RESIDENTIAL WITH INJUNCTION (EXCLUDING COUNTY PROPERTIES)  Average Number of Days from Initake (open date) to Initial Inspection Request (act. 110) / # of cases  Average Number of Days from Initial Inspection Request (act. 110) to Closing   Cases closed  Average Number of Days from Initial Inspection Request (act. 110) to Initial Assessment (act. 107) / # of cases  Average Number of Days from Initial Assessment (act. 107) to Title Search (act. N5) / # of cases  Average Number of Days from Title Search (act. N5) to NOV Mailed (act.119) / # of cases  Average Number of Days from NOV Mailed (act.119) to Hearing (act. 66/52B) / # of cases  Average Number of Days from Hearing (act. 66/52B) to Case Closed / # of cases  RESIDENTIAL NO INJUNCTION (COUNTY PROPERTIES)  Average Number of Days from Initial Inspection Request (act. 110) / # of cases  Average Number of Days from Initial Inspection Request (act. 110) to Closing   Cases closed  Average Number of Days from Initial Inspection Request (act. 110) to Initial Assessment (act. 107) / # of cases  Average Number of Days from Initial Assessment (act. 107) to Title Search (act. N5) / # of cases  Average Number of Days from Title Search (act. N5) to NOV Mailed (act.119) / # of cases  Average Number of Days from Title Search (act. N5) to NOV Mailed (act.119) / # of cases	3 26 31 109 126 31 00 0 0	9 9 9 8 8 6 6 6 8 8 9 0 0 0 0 0 0 0 0 0 0 0 0 0 0 0 0 0	Nov-2010  4 1477  9 36 88 63 1331  Nov-2010  0 0 0 0 0	2 2 1 1 1 2 2 2	10 1742 2 19 26 105 1593 Dec-2010 0 0 0 0	2 6 6 0 0 0	19 1021 19 7 39 159 797  Jan-2011 0 0 0 0 0	1 1 1 1 1 1 1 1 1 1 1 1 1 1 1 1 1 1 1	7 Feb-2011  0 1234  3 15 32 152 1052  Feb-2011  0 0 0 0	2 2 1 1 1 2 2 0 0 0	Mar-2011  910  910  4  14  35  81  783  Mar-2011  0  0  0	3 3 3 2 2 2 3 3 3 3 3 4 4 4 4 4 4 4 4 4	Apr-2011  17  1195  15  203  35  83  1044  Apr-2011  0  0  0  0  0	8 8 8 8 7 7 6 6 8 8 8 8 8 8 8 8 8 8 8 8	24 2220 12 26 36 162 2010 May-201 0 0 0 0	5 5 5 4 2 2 4 5 0 0 0 0 0 0	53 1944 5 240 45 111 1777 Jun-2011 0 0 0 0	6 6 6 5 4 4 3 3 5 6 6 0 0 0 0 0 0 0 0 0 0 0 0 0 0 0 0 0	1 1430 6 1430 1 8 8 8 1321 3 Jul-20 0 0 0 0	2 2 2 1 1 1 2 2 1 1 7 0 0 0 0 0 0 0 0 0 0 0 0 0 0 0 0 0	Aug- 14 21 21 4 8 8 11 11 19 4 4 ((((((((((((((((((((((((((	22011 43 440 440 440 440 440 440 440 440 440 4	0	0 1295 13 17 14 101 1143 Sep-2011 0	3 2 2 3 3 3 3 O O O O O O O O O O O O O	71D TOTAL 29 1582 7 93 36 110 1416 YID TOTAL 0 0 0	52 52 52 44 30 28 49 52 0 0 0
RESIDENTIAL WITH INJUNCTION (EXCLUDING COUNTY PROPERTIES)  Average Number of Days from Initale (open date) to Initial Inspection Request (act. 110) / # of cases  Average Number of Days from Initial Inspection Request (act. 110) to Closing   Cases closed  Average Number of Days from Initial Inspection Request (act. 110) to Initial Assessment (act. 107) / # of cases  Average Number of Days from Initial Assessment (act. 107) to Title Search (act. N5) / # of cases  Average Number of Days from Title Search (act. N5) to NOV Mailed (act.119) / # of cases  Average Number of Days from NOV Mailed (act.119) to Hearing (act. 66/52B) / # of cases  Average Number of Days from Hearing (act. 66/52B) to Case Closed / # of cases  RESIDENTIAL NO INJUNCTION (COUNTY PROPERTIES)  Average Number of Days from Initial Inspection Request (act. 110) to Closing   Cases closed  Average Number of Days from Initial Inspection Request (act. 110) to Closing   Cases closed  Average Number of Days from Initial Assessment (act. 110) to Title Search (act. 107) / # of cases  Average Number of Days from Initial Assessment (act. 107) to Title Search (act. N5) / # of cases  Average Number of Days from Initial Search (act. 107) to Title Search (act. 107) / # of cases  Average Number of Days from Title Search (act. N5) to NOV Mailed (act.119) / # of cases  Average Number of Days from NOV Mailed (act.119) to Hearing (act. 66/52B) / # of cases	14 1431 3 26 31 109 1261 Oct-2010 0 0 0 0 0 0 0 0 0 0 0 0 0 0 0 0 0 0	9 9 9 8 8 6 6 6 8 8 9 0 0 0 0 0 0 0 0 0 0 0 0 0 0 0 0 0	Nov-2010  4 1477  9 36 88 63 1331 Nov-2010 0 0 0 0	2 2 1 1 1 2 2 2	10 1742 2 19 26 105 1593 Dec-2010 0 0	2 6 6 0 0 0	Jan-2011  19  1021  19  7  39  159  797  Jan-2011  0  0  0  0  0	1 1 1 1 1 1 1 1 1 1 1 1 1 1 1 1 1 1 1	Feb-2011	2 2 1 1 1 2 2 0 0 0	Mar-2011  0 910  4 14 35 81 783 Mar-2011  0 0 0 0	3 3 3 2 2 2 3 3 3 3 3 4 4 4 4 4 4 4 4 4	Apr-2011 17 1195 15 203 35 83 1044 Apr-2011 0 0 0 0	8 8 8 8 7 7 6 6 8 8 8 8 8 8 8 8 8 8 8 8	24 2220 12 26 36 162 2010 0 0 0 0 0 0 0 0 0 0 0 0 0 0 0 0 0	5 5 5 4 2 2 4 5 0 0 0 0 0 0	53 1944 5 240 45 111 1777 0 0 0 0 0 0 0	6 6 6 5 4 4 3 3 5 6 6 0 0 0 0 0 0 0 0 0 0 0 0 0 0 0 0 0	Jul-20   6	2 2 2 1 1 1 2 2 1 1 7 0 0 0 0 0 0 0 0 0 0 0 0 0 0 0 0 0	Aug- 14 21  15 4 8 8 11 11 11 11 11 11 11 11 11 11 11 11	22011 43 440 440 440 440 440 440 440 440 440 4	0	0 1295 13 17 14 101 1143 0 0 0 0 0 0	3 2 2 3 3 3 3 O O O O O O O O O O O O O	71D TOTAL 29 1582 7 93 36 110 1416 YID TOTAL 0 0 0 0 0 0 0 0 0 0 0 0 0 0 0 0 0 0 0	52 52 52 44 30 28 49 52 0 0 0 0 0
RESIDENTIAL WITH INJUNCTION (EXCLUDING COUNTY PROPERTIES)  Average Number of Days from Initale (open date) to Initial Inspection Request (act. 110) / # of cases  Average Number of Days from Initial Inspection Request (act. 110) to Closing   Cases closed  Average Number of Days from Initial Inspection Request (act. 110) to Initial Assessment (act. 107) / # of cases  Average Number of Days from Initial Assessment (act. 107) to Title Search (act. N5) / # of cases  Average Number of Days from Title Search (act. N5) to NOV Mailed (act.119) / # of cases  Average Number of Days from NOV Mailed (act.119) to Hearing (act. 66/52B) / # of cases  Average Number of Days from Hearing (act. 66/52B) to Case Closed / # of cases  RESIDENTIAL NO INJUNCTION (COUNTY PROPERTIES)  Average Number of Days from Initial Inspection Request (act. 110) to Closing   Cases closed  Average Number of Days from Initial Inspection Request (act. 110) to Closing   Cases closed  Average Number of Days from Initial Assessment (act. 110) to Title Search (act. 107) / # of cases  Average Number of Days from Initial Assessment (act. 107) to Title Search (act. N5) / # of cases  Average Number of Days from Title Search (act. N5) to NOV Mailed (act.119) / # of cases  Average Number of Days from NOV Mailed (act.119) to Hearing (act. 66/52B) / # of cases  Average Number of Days from NOV Mailed (act.119) to Hearing (act. 66/52B) / # of cases  Average Number of Days from Nov Mailed (act.119) to Dearing (act. 66/52B) / # of cases  Average Number of Days from Nov Mailed (act.119) to Country Properties)	14 1431 3 26 31 109 1261 Oct-2010 0 0 0 0 0 0 0 0 0 0 0 0 0 0 0 0 0 0	9 9 9 8 8 6 6 6 8 8 9 0 0 0 0 0 0 0 0 0 0 0 0 0 0 0 0 0	Nov-2010  4 1477  9 36 88 63 1331 Nov-2010 0 0 0 0	2 2 1 1 1 2 2 2	10 1742 2 19 26 105 1593 Dec-2010 0 0	2 6 6 0 0 0	Jan-2011  19  1021  19  7  39  159  797  Jan-2011  0  0  0  0  0	1 1 1 1 1 1 1 1 1 1 1 1 1 1 1 1 1 1 1	Feb-2011	2 2 1 1 1 2 2 0 0 0	Mar-2011  0 910  4 14 35 81 783 Mar-2011  0 0 0 0	3 3 3 2 2 2 3 3 3 3 3 4 4 4 4 4 4 4 4 4	Apr-2011 17 1195 15 203 35 83 1044 Apr-2011 0 0 0 0	8 8 8 8 7 7 6 6 8 8 8 8 8 8 8 8 8 8 8 8	24 2220 12 26 36 162 2010 0 0 0 0 0 0 0 0 0 0 0 0 0 0 0 0 0	5 5 5 4 2 2 4 5 0 0 0 0 0 0	53 1944 5 240 45 111 1777 0 0 0 0 0 0 0	6 6 6 5 4 4 3 3 5 6 6 0 0 0 0 0 0 0 0 0 0 0 0 0 0 0 0 0	Jul-20   6	2 2 2 1 1 1 2 2 1 1 7 0 0 0 0 0 0 0 0 0 0 0 0 0 0 0 0 0	Aug- 14 21  15 4 8 8 11 11 11 11 11 11 11 11 11 11 11 11	43 440 55 11 10 10 10 10 10 10 10 10 10 10 10 10	0	0 1295 13 17 14 101 1143 0 0 0 0 0 0	3 2 2 3 3 3 3 O O O O O O O O O O O O O	71D TOTAL 29 1582 7 93 36 110 1416 YID TOTAL 0 0 0 0 0 0 0 0 0 0 0 0 0 0 0 0 0 0 0	52 52 52 44 30 28 49 52 0 0 0 0 0
RESIDENTIAL WITH INJUNCTION (EXCLUDING COUNTY PROPERTIES)  Average Number of Days from Initial Inspection Request (act. 110) to Closing   Cases closed  Average Number of Days from Initial Inspection Request (act. 110) to Initial Assessment (act. 107) / # of cases  Average Number of Days from Initial Assessment (act. 107) to Title Search (act. N5) / # of cases  Average Number of Days from Initial Assessment (act. N5) to NOV Mailed (act.119) / # of cases  Average Number of Days from NOV Mailed (act.119) to Hearing (act. 66/52B) / # of cases  Average Number of Days from NOV Mailed (act.119) to Dearing (act. 66/52B) / # of cases  Average Number of Days from Initial Inspection (COUNTY PROPERTIES)  Average Number of Days from Initial Inspection Request (act. 110) / # of cases  Average Number of Days from Initial Inspection Request (act. 110) to Closing   Cases closed  Average Number of Days from Initial Assessment (act. 110) to Initial Assessment (act. 107) / # of cases  Average Number of Days from Initial Assessment (act. 107) to Title Search (act. N5) / # of cases  Average Number of Days from Title Search (act. N5) to NOV Mailed (act.119) / # of cases  Average Number of Days from NOV Mailed (act.119) to Hearing (act. 66/52B) / # of cases  Average Number of Days from NOV Mailed (act.119) to Dearing (act. 66/52B) / # of cases  Average Number of Days from NOV Mailed (act.119) to Case Closed / # of cases  Average Number of Days from Initial Inspection Request (act. 110) / # of cases  Average Number of Days from Interior (act. 66/52B) to Case Closed / # of cases  Average Number of Days from Interior (act. 66/52B) to Case Closed / # of cases  Average Number of Days from Interior (act. 66/52B) to Case Closed / # of cases  Average Number of Days from Interior (act. 66/52B) to Case Closed / # of cases  Average Number of Days from Interior (act. 66/52B) to Case Closed / # of cases	0ct-2010  14  1431  3  26  31  109  1261  0  0  0  0  0  0  0  0  0  0  0  0  0	9 9 9 8 8 6 6 6 8 8 9 9 0 0 0 0 0 0 0 0 0 0 0 0 0 0 0 0	Nov-2010  4 1477  9 36 88 63 1331  Nov-2010  0 0 0 Nov-2010	2 2 1 1 1 2 2 2	10 1742 2 19 26 105 1593 0 0 0 0 0 Dec-2010	2 6 6 0 0 0	Jan-2011  19  1021  19  7  39  159  797  Jan-2011  0  0  0  Jan-2011  0	1 1 1 1 1 1 1 1 1 1 1 1 1 1 1 1 1 1 1	0 1234 3 15 32 152 1052 Feb-2011 0 0 0 0 0 Feb-2011 0 0	2 2 1 1 1 2 2 0 0 0	Mar-2011  0 910  4 14 35 81 783  Mar-2011  0 0 0 Mar-2011	3 3 3 3 2 2 2 2 3 3 3 3 3 3 4 4 4 4 4 4	Apr-2011  17  1195  15  203  35  83  1044  Apr-2011  0  0  Apr-2011  0	8 8 8 7 6 6 8 8 8 8 8 8 8 8 8 8 8 8 8 8	22 220 12 26 36 162 2010 May-201 0 0 0 0 0 0 0 0 0 0 0 0 0 0 0 0 0 0	5 5 5 5 4 2 2 2 4 5 0 0 0 0	53 1944 5 240 45 111 1777 Jun-2011 0 0 0 Jun-2011	6 6 6 5 4 4 3 3 5 6 6 0 0 0 0 0 0 0 0 0 0 0 0 0 0 0 0 0	Jul-20   6	2 2 2 1 1 1 2 2 1 1 7 0 0 0 0 0 0 0 0 0 0 0 0 0 0 0 0 0	Aug- 121 21 88 81 13 199 Aug- ((((((((((((((((((((((((((((((((((((	43 440 55 11 10 10 10 10 10 10 10 10 10 10 10 10	0	0 1295 13 17 14 101 1143 0 0 0 0 0 0 0 0 0 0 0 0 0 0 0 0 0 0 0	3 2 2 3 3 3 3 O O O O O O O O O O O O O	71D TOTAL 29 1582 7 93 36 110 1416 YID TOTAL 0 0 0 0 1 0 0 0 0 0 0 0 0 0 0 0 0	52 52 52 44 30 28 49 52 0 0 0 0 0 0 0
RESIDENTIAL WITH INJUNCTION (EXCLUDING COUNTY PROPERTIES)  Average Number of Days from Initial Inspection Request (act. 110) to Closing   Cases closed  Average Number of Days from Initial Inspection Request (act. 110) to Initial Assessment (act. 107) / # of cases  Average Number of Days from Initial Assessment (act. 107) to Title Search (act. N5) / # of cases  Average Number of Days from Initial Assessment (act. N5) to NOV Mailed (act.119) / # of cases  Average Number of Days from NOV Mailed (act.119) to Hearing (act. 66/52B) / # of cases  Average Number of Days from NOV Mailed (act.119) to Closing   Cases Closed / # of cases  RESIDENTIAL NO INJUNCTION (COUNTY PROPERTIES)  Average Number of Days from Initial Inspection Request (act. 110) / # of cases  Average Number of Days from Initial Inspection Request (act. 110) to Closing   Cases closed  Average Number of Days from Initial Assessment (act. 110) to Initial Assessment (act. 107) / # of cases  Average Number of Days from Initial Assessment (act. 110) to Nov Mailed (act.119) / # of cases  Average Number of Days from Initial Assessment (act. N5) to NOV Mailed (act.119) / # of cases  Average Number of Days from NOV Mailed (act.119) to Hearing (act. 66/52B) / # of cases  Average Number of Days from Nov Mailed (act.119) to Hearing (act. 66/52B) / # of cases  Average Number of Days from Nov Mailed (act.119) to Case Closed / # of cases  Average Number of Days from Nov Mailed (act.119) to Case Closed / # of cases  Average Number of Days from Initial Inspection Request (act. 110) / # of cases  Average Number of Days from Initial Inspection Request (act. 110) to Closing   Cases closed  Average Number of Days from Initial Inspection Request (act. 110) to Closing   Cases closed  Average Number of Days from Initial Inspection Request (act. 110) to Initial Assessment (act. 107) / # of cases	06E-2010  14  1431  3  26  31  109  1261  0  0  0  0  0  0  0  0  0  0  0  0  0	9 9 9 8 8 6 6 6 8 8 9 9 0 0 0 0 0 0 0 0 0 0 0 0 0 0 0 0	Nov-2010  4 1477  9 36 88 63 1331  Nov-2010  0 0 0 Nov-2010 0 0 0 0 0 0 0 0 0 0 0 0 0 0 0 0 0 0	2 2 2 1 1 1 1 2 2 2 2 0 0 0 0 0 0 0 0 0	100 1742 2 19 26 105 1593 Dec-2010 0 0 0 0 Dec-2010 0 0 0 0 0 0 0 0 0 0 0 0 0 0 0 0 0 0	2 6 6 0 0 0	Jan-2011  19  1021  19  7  39  159  797  Jan-2011  0  0  0  Jan-2011  0  0  0  0  0  0  0  0  0  0  0  0	1 1 1 1 1 1 1 1 1 1 1 1 1 1 1 1 1 1 1	0 1234 3 15 32 152 1052 1 50 0 0 0 0 0 0 0 0 0 0 0 0 0 0 0 0 0	2 2 1 1 1 2 2 0 0 0	Mar-2011  0 910  4 14 35 81 783  Mar-2011  0 0 0  Mar-2011  0 0	3 3 3 2 2 2 3 3 3 3 3 3 3 3 3 3 3 3 3 3	Apr-2011  17  1195  15  203  35  83  1044  Apr-2011  0  0  Apr-2011  0  0  0  Apr-2011	8 8 8 8 7 6 6 8 8 8 8 8 8 9 0 0 0 0 0 0 0 0 0 0 0 0 0	24 2220 12 26 36 162 2010 0 0 0 0 0 0 0 0 0 0 0 0 0 0 0 0 0	5 5 5 4 2 2 2 4 5 0 0 0 0 0 0	53 1944 5 240 45 111 1777 0 0 0 0 Jun-2011 0 0 0	6 6 6 5 5 4 4 3 3 5 6 6 0 0 0 0 0 0 0 0 0 0 0 0 0 0 0 0 0	Jul-20   6	2 2 2 1 1 1 2 2 1 1 7 0 0 0 0 0 0 0 0 0 0 0 0 0 0 0 0 0	Aug- 14 21 21 4 4 4 8 8 8 123 19 4 4 4 4 6 6 6 6 6 6 6 6 6 6 6 6 6 6 6 6	2011 43 440 5 5 5 6 6 8 8 8 8 8 3 3 3 3 2 2 2 7 1 0 0 0 0 0 0 0 0 0 0 0 0 0 0 0 0 0 0	0	0 1295 13 17 14 101 1143 0 0 0 0 0 0 0 0 0 0 0 0 0 0 0 0 0 0 0	3 2 2 2 3 3 3 3 0 0 0 0 0 0 0 0 0 0 0 0	77D TOTAL 29 1582 7 93 36 110 1416 YID TOTAL 0 0 0  TOTAL 0 0 0 0 0 0 0 0 0 0 0 0 0 0 0 0 0 0 0	52 52 52 44 30 28 49 52 0 0 0 0 0 0 0 0
RESIDENTIAL WITH INJUNCTION (EXCLUDING COUNTY PROPERTIES)  Average Number of Days from Initial Inspection Request (act. 110) to Closing   Cases closed  Average Number of Days from Initial Inspection Request (act. 110) to Initial Assessment (act. 107) / # of cases  Average Number of Days from Initial Assessment (act. 107) to Title Search (act. N5) / # of cases  Average Number of Days from Initial Assessment (act. N5) to NOV Mailed (act.119) / # of cases  Average Number of Days from NOV Mailed (act.119) to Hearing (act. 66/52B) / # of cases  Average Number of Days from NOV Mailed (act.119) to Dearing (act. 66/52B) / # of cases  Average Number of Days from Initial Inspection (COUNTY PROPERTIES)  Average Number of Days from Initial Inspection Request (act. 110) / # of cases  Average Number of Days from Initial Inspection Request (act. 110) to Closing   Cases closed  Average Number of Days from Initial Assessment (act. 110) to Initial Assessment (act. 107) / # of cases  Average Number of Days from Initial Assessment (act. 107) to Title Search (act. N5) / # of cases  Average Number of Days from NOV Mailed (act.119) to Hearing (act. 66/52B) / # of cases  Average Number of Days from NOV Mailed (act.119) to Hearing (act. 66/52B) / # of cases  Average Number of Days from Nov Mailed (act.119) to Dearing (act. 66/52B) / # of cases  Average Number of Days from Nov Mailed (act.119) to Case Closed / # of cases  Average Number of Days from Initial Inspection Request (act. 110) to Cooloning   Cases Closed / # of cases  Average Number of Days from Initial Inspection Request (act. 110) to Closing   Cases closed / # of cases  Average Number of Days from Initial Inspection Request (act. 110) to Closing   Cases closed / # of cases  Average Number of Days from Initial Inspection Request (act. 110) to Closing   Cases closed / # of cases  Average Number of Days from Initial Inspection Request (act. 110) to Initial Assessment (act. 107) / # of cases  Average Number of Days from Initial Inspection Request (act. 110) to Initial Assessment	0ct-2010  14  1431  3  26  31  109  1261  0  0  0  0  0  0  0  0  0  0  0  0  0	9 9 9 8 8 6 6 6 8 8 9 9 0 0 0 0 0 0 0 0 0 0 0 0 0 0 0 0	Nov-2010 4 1477 9 36 88 63 1331 Nov-2010 0 0 0 Nov-2010 0 0 0 0 0 0 0 0 0 0 0 0 0 0 0 0 0 0	2 2 1 1 1 2 2 2	100 1742 1742 19 26 105 1593 100 0 0 0 0 0 0 0 0 0 0 0 0 0 0 0 0 0	2 6 6 0 0 0	Jan-2011  19  1021  19  7  39  159  797  Jan-2011  0  0  0  Jan-2011  0  0  0  0  0  0  0  0  0  0  0  0	1 1 1 1 1 1 1 1 1 1 1 1 1 1 1 1 1 1 1	0 1234 3 15 32 152 1052 1 50 0 0 0 0 0 0 0 0 0 0 0 0 0 0 0 0 0	2 2 1 1 1 2 2 0 0 0	0 910 4 14 35 81 783 Mar-2011 0 0 0 0 Mar-2011 0 0 0 0 0 0 0 0 0 0 0 0 0 0 0 0 0 0	3 3 3 3 2 2 2 2 3 3 3 3 3 3 4 4 4 4 4 4	Apr-2011  17  1195  15  203  35  83  1044  Apr-2011  0  0  Apr-2011  0  0  0  0  0  0  0  0  0  0  0  0	8 8 8 8 7 6 6 8 8 8 8 8 8 8 8 8 8 8 8 8	224 2220 12 26 36 162 2010 0 0 0 0 0 0 0 0 0 0 0 0 0 0 0 0 0	5 5 5 4 2 2 2 4 5 0 0 0 0 0 0 0	53 1944 5 240 45 111 1777 0 0 0 0 Jun-2011 0 0 0 0 0 0 0 0 0 0 0 0 0 0 0 0 0 0	6 6 6 5 4 4 3 3 5 6 6 0 0 0 0 0 0 0 0 0 0 0 0 0 0 0 0 0	Jul-20	2 2 2 1 1 1 2 2 1 1 7 0 0 0 0 0 0 0 0 0 0 0 0 0 0 0 0 0	Aug- 11/2 21  11/2 21	22011 43 440 5 5 11 10 10 38 333 22011 00 00 00 00 00 00 00 00 00 00 00 00	0	0 1295 13 17 14 101 1143 0 0 0 0 0 0 0 0 0 0 0 0 0 0 0 0 0 0 0	3 2 2 3 3 3 3 O O O O O O O O O O O O O	77D TOTAL 29 1582 7 93 36 110 1416 YID TOTAL 0 0 0  TOTAL 0 0 0 0 0 0 0 0 0 0 0 0 0 0 0 0 0 0 0	52 52 52 44 30 28 49 52 0 0 0 0 0 0 0 0
Average Number of Days from Initial Inspection Request (act. 110) to Closing   Cases closed  Average Number of Days from Initial Inspection Request (act. 110) to Closing   Cases closed  Average Number of Days from Initial Inspection Request (act. 110) to Initial Assessment (act. 107) / # of cases  Average Number of Days from Initial Assessment (act. 107) to Title Search (act. N5) / # of cases  Average Number of Days from Initial Assessment (act. N5) to NOV Mailed (act.119) / # of cases  Average Number of Days from NOV Mailed (act.119) to Hearing (act. 66/52B) / # of cases  Average Number of Days from NOV Mailed (act.119) to Dearing (act. 66/52B) / # of cases  Average Number of Days from Hearing (act. 66/52B) to Case Closed / # of cases  RESIDENTIAL NO INJUNCTION (COUNTY PROPERTIES)  Average Number of Days from Initial Inspection Request (act. 110) to Closing   Cases closed  Average Number of Days from Initial Inspection Request (act. 110) to Closing   Cases closed  Average Number of Days from Initial Assessment (act. 107) to Title Search (act. N5) / # of cases  Average Number of Days from Title Search (act. N5) to NOV Mailed (act.119) / # of cases  Average Number of Days from Hearing (act. 66/52B) to Case Closed / # of cases  Average Number of Days from Hourd (act.119) to Hearing (act. 66/52B) / # of cases  Average Number of Days from Hourd (act.119) to Hearing (act. 66/52B) / # of cases  Average Number of Days from Hourd (act.119) to Hearing (act. 66/52B) / # of cases  Average Number of Days from Hourd (act.119) to Dearing (act. 66/52B) / # of cases  Average Number of Days from Initial Inspection Request (act. 110) to Closing   Cases closed  Average Number of Days from Initial Inspection Request (act. 110) to Closing   Cases closed  Average Number of Days from Initial Inspection Request (act. 110) to Initial Assessment (act. 110) / # of cases  Average Number of Days from Initial Inspection Request (act. 110) to Initial Assessment (act. 107) / # of cases  Average Number of Days from Initial Inspection Request (	0ct-2010  14  1431  3  26  31  109  1261  0  0  0  0  0  0  0  0  0  0  0  0  0	9 9 9 8 8 6 6 6 8 8 9 9 0 0 0 0 0 0 0 0 0 0 0 0 0 0 0 0	Nov-2010  4 1477  9 36 88 63 1331  Nov-2010  0 0 0 Nov-2010 0 0 0 0 0 0 0 0 0 0 0 0 0 0 0 0 0 0	2 2 2 1 1 1 1 2 2 2 2 0 0 0 0 0 0 0 0 0	100 1742 1742 19 26 105 1593 100 0 0 0 0 0 0 0 0 0 0 0 0 0 0 0 0 0	2 6 6 0 0 0	Jan-2011  19  1021  19  7  39  159  797  Jan-2011  0  0  0  Jan-2011  0  0  0  0  0  0  0  0  0  0  0  0	1 1 1 1 1 1 1 1 1 1 1 1 1 1 1 1 1 1 1	0 1234 3 15 32 152 1052 1 50 0 0 0 0 0 0 0 0 0 0 0 0 0 0 0 0 0	2 2 1 1 1 2 2 0 0 0	Mar-2011  0 910  4 14 35 81 783  Mar-2011  0 0 0  Mar-2011  0 0	3 3 3 2 2 2 3 3 3 3 3 3 3 3 3 3 3 3 3 3	Apr-2011  17  1195  15  203  35  83  1044  Apr-2011  0  0  Apr-2011  0  0  0  Apr-2011	8 8 8 8 7 6 6 8 8 8 8 8 8 9 0 0 0 0 0 0 0 0 0 0 0 0 0	24 2220 12 26 36 162 2010 0 0 0 0 0 0 0 0 0 0 0 0 0 0 0 0 0	5 5 5 4 2 2 2 4 5 0 0 0 0 0 0	53 1944 5 240 45 111 1777 0 0 0 0 Jun-2011 0 0 0	6 6 6 5 5 4 4 3 3 5 6 6 0 0 0 0 0 0 0 0 0 0 0 0 0 0 0 0 0	Jul-20   6	2 2 2 1 1 1 2 2 1 1 7 0 0 0 0 0 0 0 0 0 0 0 0 0 0 0 0 0	Aug- 14 21 21 4 4 4 8 8 8 123 19 4 4 4 4 6 6 6 6 6 6 6 6 6 6 6 6 6 6 6 6	22011 43 440 5 5 11 10 10 38 333 22011 00 00 00 00 00 00 00 00 00 00 00 00	0	0 1295 13 17 14 101 1143 0 0 0 0 0 0 0 0 0 0 0 0 0 0 0 0 0 0 0	3 2 2 2 3 3 3 3 0 0 0 0 0 0 0 0 0 0 0 0	77D TOTAL 29 1582 7 93 36 110 1416 YID TOTAL 0 0 0  TOTAL 0 0 0 0 0 0 0 0 0 0 0 0 0 0 0 0 0 0 0	52 52 52 44 30 28 49 52 0 0 0 0 0 0 0 0
RESIDENTIAL WITH INJUNCTION (EXCLUDING COUNTY PROPERTIES)  Average Number of Days from Initial Inspection Request (act. 110) to Closing   Cases closed  Average Number of Days from Initial Inspection Request (act. 110) to Initial Assessment (act. 107) / # of cases  Average Number of Days from Initial Assessment (act. 107) to Title Search (act. N5) / # of cases  Average Number of Days from Initial Assessment (act. N5) to NOV Mailed (act.119) / # of cases  Average Number of Days from NOV Mailed (act.119) to Hearing (act. 66/52B) / # of cases  Average Number of Days from NOV Mailed (act.119) to Dearing (act. 66/52B) / # of cases  Average Number of Days from Initial Inspection (COUNTY PROPERTIES)  Average Number of Days from Initial Inspection Request (act. 110) / # of cases  Average Number of Days from Initial Inspection Request (act. 110) to Closing   Cases closed  Average Number of Days from Initial Assessment (act. 110) to Initial Assessment (act. 107) / # of cases  Average Number of Days from Initial Assessment (act. 107) to Title Search (act. N5) / # of cases  Average Number of Days from NOV Mailed (act.119) to Hearing (act. 66/52B) / # of cases  Average Number of Days from NOV Mailed (act.119) to Hearing (act. 66/52B) / # of cases  Average Number of Days from Nov Mailed (act.119) to Dearing (act. 66/52B) / # of cases  Average Number of Days from Nov Mailed (act.119) to Case Closed / # of cases  Average Number of Days from Initial Inspection Request (act. 110) to Cooloning   Cases Closed / # of cases  Average Number of Days from Initial Inspection Request (act. 110) to Closing   Cases closed / # of cases  Average Number of Days from Initial Inspection Request (act. 110) to Closing   Cases closed / # of cases  Average Number of Days from Initial Inspection Request (act. 110) to Closing   Cases closed / # of cases  Average Number of Days from Initial Inspection Request (act. 110) to Initial Assessment (act. 107) / # of cases  Average Number of Days from Initial Inspection Request (act. 110) to Initial Assessment	0ct-2010  14  1431  3  26  31  109  1261  0  0  0  0  0  0  0  0  0  0  0  0  0	9 9 9 8 8 6 6 6 8 8 9 9 0 0 0 0 0 0 0 0 0 0 0 0 0 0 0 0	Nov-2010 4 1477 9 36 88 63 1331 Nov-2010 0 0 0 Nov-2010 0 0 0 0 0 0 0 0 0 0 0 0 0 0 0 0 0 0	2 2 2 1 1 1 1 2 2 2 2 0 0 0 0 0 0 0 0 0	100 1742 1742 19 26 105 1593 100 0 0 0 0 0 0 0 0 0 0 0 0 0 0 0 0 0	2 6 6 0 0 0	Jan-2011  19  1021  19  7  39  159  797  Jan-2011  0  0  0  Jan-2011  0  0  0  0  0  0  0  0  0  0  0  0	1 1 1 1 1 1 1 1 1 1 1 1 1 1 1 1 1 1 1	Feb-2011	2 2 1 1 1 2 2 0 0 0	Mar-2011  4  14  35  81  783  Mar-2011  0  0  0  0  0  0  0  0  0  0  0  0	3 3 3 2 2 2 3 3 3 3 3 3 3 3 3 3 3 3 3 3	Apr-2011  17  1195  15  203  35  83  1044  Apr-2011  0  0  Apr-2011  0  0  0  0  0  0  0  0  0  0  0  0	8 8 8 8 7 6 6 8 8 8 8 8 8 8 8 8 8 8 8 8	224 2220 12 26 36 162 2010 0 0 0 0 0 0 0 0 0 0 0 0 0 0 0 0 0	5 5 5 4 2 2 2 4 5 0 0 0 0 0 0 0	53 1944 5 240 45 111 1777 0 0 0 0 Jun-2011 0 0 0 0 0 0 0 0 0 0 0 0 0 0 0 0 0 0	6 6 6 5 5 4 4 3 3 5 6 6 0 0 0 0 0 0 0 0 0 0 0 0 0 0 0 0 0	Jul-20	2 2 2 1 1 1 2 2 1 1 7 0 0 0 0 0 0 0 0 0 0 0 0 0 0 0 0 0	Aug- 11/2 21  11/2 21	22011 43 440 5 5 61 60 638 638 6333 7 60 60 60 60 60 60 60 60 60 60 60 60 60	0	0 1295 13 17 14 101 1143 0 0 0 0 0 0 0 0 0 0 0 0 0 0 0 0 0 0 0	3 2 2 2 3 3 3 3 0 0 0 0 0 0 0 0 0 0 0 0	77D TOTAL 29 1582 7 93 36 110 1416 YID TOTAL 0 0 0  TOTAL 0 0 0 0 0 0 0 0 0 0 0 0 0 0 0 0 0 0 0	52 52 52 44 30 28 49 52 0 0 0 0 0 0 0




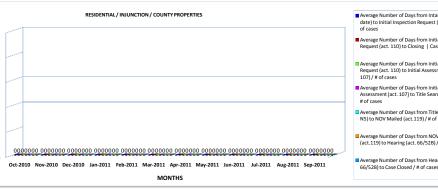












Average Number of Days from Intake (open date) to Initial Inspection Request (act. 110) / # ■ Average Number of Days from Initial Inspection Request (act. 110) to Closing | Cases closed Average Number of Days from Initial Inspection Request (act. 110) to Initial Assessment (act. Average Number of Days from Initial sment (act. 107) to Title Search (act. N5) / Average Number of Days from Title Search (act. N5) to NOV Mailed (act.119) / # of cases Average Number of Days from NOV Mailed (act.119) to Hearing (act. 66/52B) / # of cases Average Number of Days from Hearing (act. 66/52B) to Case Closed / # of cases