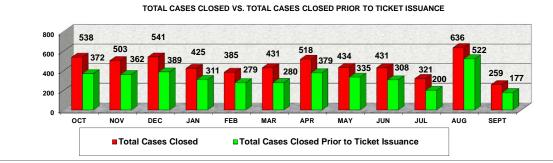
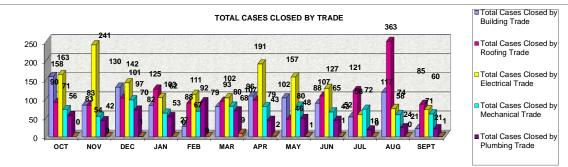
MIAMI-DADE COUNTY DEPARTMENT OF REGULATORY AND ECONOMIC RESOURCES (RER) Business Plan BUILDING CODE VIOLATIONS CLOSED

FY 2011-2012

From October 2011 to September 2012

	ОСТ	NOV	DEC	JAN	FEB	MAR	APR	MAY	JUN	JUL	AUG	SEPT	TOTAL
Total Cases Closed by Building Trade	158	83	130	82	27	79	107	102	88	52	117	21	1046
Total Cases Closed by Roofing Trade	90	83	101	125	88	93	96	46	107	121	363	85	1398
Total Cases Closed by Electrical Trade	163	241	142	103	111	102	191	157	127	58	74	71	1540
Total Cases Closed by Mechanical Trade	71	54	97	62	67	80	79	80	65	72	58	60	845
Total Cases Closed by Plumbing Trade	56	42	70	53	92	68	43	48	43	18	24	21	578
Total Closed by Unknown (cases not assigned to an inspector)	0	0	1	0	0	9	2	1	1	0	0	1	15
Total Cases Closed	538	503	541	425	385	431	518	434	431	321	636	259	5422
Cases Closed Prior to Ticket Issuance - Building Trade	113	61	80	59	24	63	86	82	69	34	77	18	766
Cases Closed Prior to Ticket Issuance - Roofing Trade	59	64	75	103	59	50	65	33	68	74	336	49	1035
Cases Closed Prior to Ticket Issuance - Electrical Trade	110	168	119	69	84	74	157	127	99	37	55	50	1149
Cases Closed Prior to Ticket Issuance - Mechanical Trade	53	38	67	46	41	47	45	61	43	47	42	45	575
Cases Closed Prior to Ticket Issuance - Plumbing Trade	37	31	47	34	71	38	24	31	28	8	12	14	375
Cases Closed by Unknown Prior to Ticket Isuance (cases not assigned to an inspector)	0	0	1	0	0	8	2	1	1	0	0	1	14
Total Cases Closed Prior to Ticket Issuance	372	362	389	311	279	280	379	335	308	200	522	177	3914
Percentage of Cases Closed Prior to Ticket - Building Trade	72%	73%	62%	72%	89%	80%	80%	80%	78%	65%	66%	86%	73%
Percentage of Cases Closed Prior to Ticket - Roofing Trade	66%	77%	74%	82%	67%	54%	68%	72%	64%	61%	93%	58%	74%
Percentage of Cases Closed Prior to Ticket - Electrical Tarde	67%	70%	84%	67%	76%	73%	82%	81%	78%	64%	74%	70%	75%
Percentage of Cases Closed Prior to Ticket - Mechanical Trade	75%	70%	69%	74%	61%	59%	57%	76%	66%	65%	72%	75%	68%
Percentage of Cases Closed Prior to Ticket - Plumbing Trade	66%	74%	67%	64%	77%	56%	56%	65%	65%	44%	50%	67%	65%
Percentage of Cases Closed Prior to Ticket - Unknown Trade	0%	0%	100%	0%	0%	89%	100%	100%	100%	0%	0%	100%	93%
Percentage of Cases Closed Prior to Ticket	69.14%	71.97%	71.90%	73.18%	72.47%	64.97%	73.17%	77.19%	71.46%	62.31%	82.08%	68.34%	72.19%





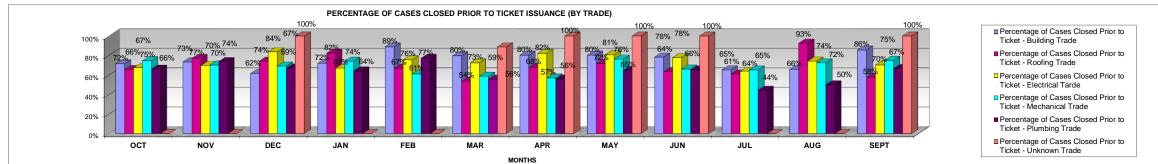


Chart Prepared By Building Department, Computer Services/Data Compiled By ITD