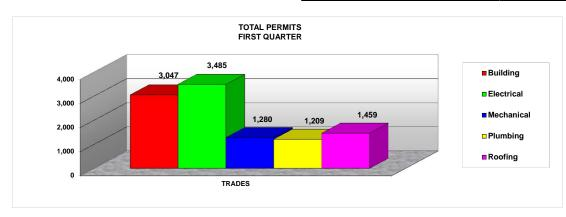
MIAMI-DADE COUNTY DEPARTMENT OF REGULATORY AND ECONOMIC RESOURCES (RER)

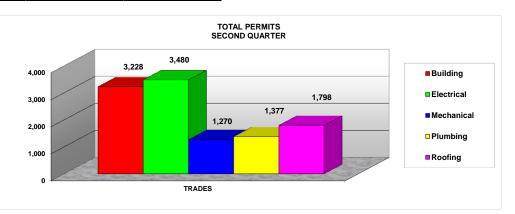
PERMITS ISSUED

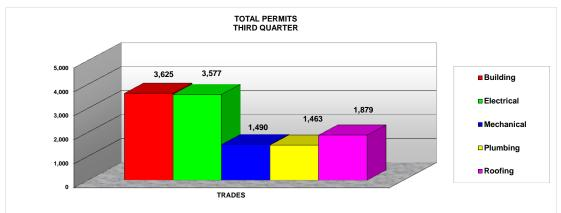
FY 2011-2012

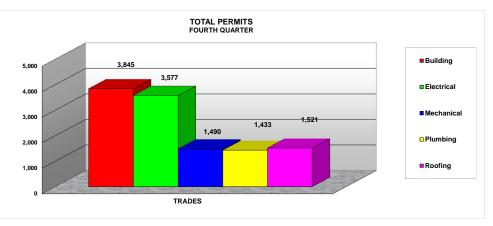
From October 2011 to September 2012

	FIRST QUARTER	SECOND QUARTER	THIRD QUARTER	FORUTH QUARTER
TRADES	TOTAL	TOTAL	TOTAL	TOTAL
Building	3,047	3,228	3,625	3,845
Electrical	3,485	3,480	3,577	3,577
Mechanical	1,280	1,270	1,490	1,490
Plumbing	1,209	1,377	1,463	1,433
Roofing	1,459	1,798	1,879	1,521
TOTAL	10,480	11,153	12,034	11,866









^{*} Total number of Inspections may vary from monthly reports due to modification of results dates