# **MIAMI-DADE COUNTY** DEPARTMENT OF REGULATORY AND ECONOMIC RESOURCES (RER)

## **Business Plan**

# PLANS TRACKING INITIAL REVIEW

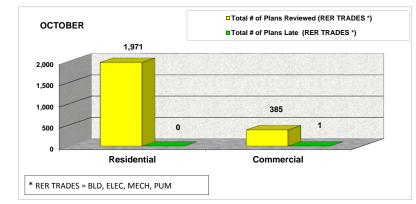
#### FY 2012-2013

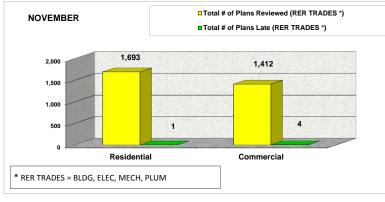
## From October 2012 to September 2013

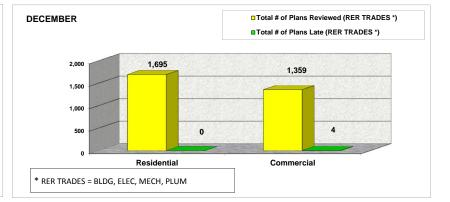
			OCTOBER				NOVEN	IBER			DECEMBER		JANUARY			
	Total # of Plans Reviewed (RER TRADES *)	Total # of Plans Late (RER TRADES *)	Percentage of Plans Completed On Time (RER TRADES *)	Percentage of Plans Late (RER TRADES *)	Total # of Plans Reviewed (RER TRADES *)	Total # of Plans Late (RER TRADES *)	Percentage of Plans Completed On Time (RER TRADES *)	Percentage of Plans Late (RER TRADES *)	Total # of Plans Reviewed (RER TRADES *)	Total # of Plans Late (RER TRADES *)	Percentage of Plans Completed On Time (RER TRADES *)	Percentage of Plans Late (RER TRADES *)	Total # of Plans Reviewed (RER TRADES *)	Total # of Plans Late (RER TRADES *)	Percentage of Plans Completed On Time (RE TRADES *)	Percentage of Plans R Late (RER TRADES *)
Residential	1,971	0	100.00%	0.00%	1,693	1	99.94%	0.06%	1,695	0	100.00%	0.00%	1,739	1	99.94%	0.06%
Commercial	385	1	99.74%	0.26%	1,412	4	99.72%	0.28%	1,359	4	99.71%	0.29%	488	1	99.80%	0.20%
TOTAL	2,356	1	99.96%	0.04%	3,105	5	99.84%	0.16%	3,054	4	99.87%	0.13%	2,227	2	99.91%	0.09%

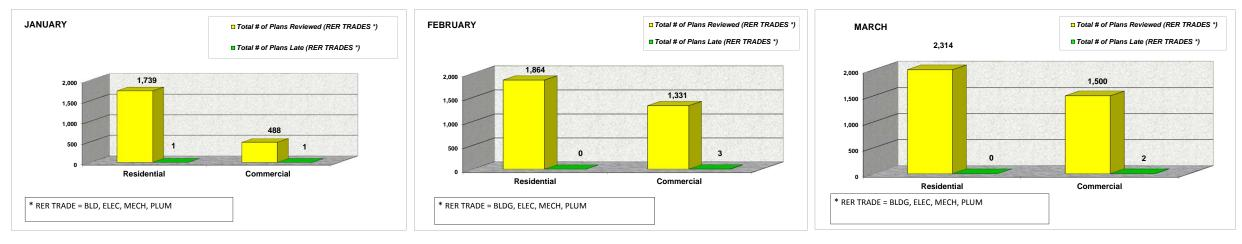
		FEB	RUARY		MARCH					А	PRIL		MAY			
	Total # of Plans Reviewed (RER TRADES *)	Total # of Plans Late (RER TRADES *)	Percentage of Plans Completed On Time (RER TRADES *)	Percentage of Plans Late (RER TRADES *)	Total # of Plans Reviewed (RER TRADES *)	Total # of Plans Late (RER TRADES *)	Percentage of Plans Completed On Time (RER TRADES *)	Percentage of Plans Late (RER TRADES *)	Total # of Plans Reviewed (RER TRADES *)	Total # of Plans Late (RER TRADES *)	Percentage of Plans Completed On Time (RER TRADES *)	Percentage of Plans Late (RER TRADES *)	Total # of Plans Reviewed (RER TRADES *)	Total # of Plans Late (RER TRADES *)	Percentage of Plans Completed On Time (REE TRADES *)	Percentage of Plans R Late (RER TRADES *)
Residential	1,864	0	100.00%	0.00%	2,314	0	100.00%	0.00%	2,318	0	100.00%	0.00%	2,378	2	99.92%	0.08%
Commercial	1,331	3	99.77%	0.23%	1,500	2	99.87%	0.13%	1,443	4	99.72%	0.28%	1,617	4	99.75%	0.25%
TOTAL	3,195	3	99.91%	0.09%	3,814	2	99.95%	0.05%	3,761	4	99.89%	0.11%	3,995	6	99.85%	0.15%

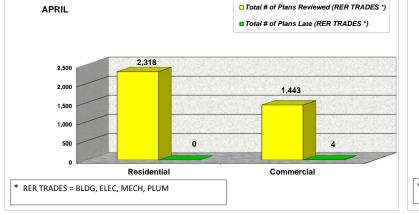
		J	UNE		JULY						AUGU	JST	SEPTEMBER			
	Total # of Plans Reviewed (RER TRADES *)	Total # of Plans Late (RER TRADES *)	Percentage of Plans Completed On Time (RER TRADES *)	Percentage of Plans Late (RER TRADES *)	Total # of Plans Reviewed (RER TRADES *)	Total # of Plans Late (RER TRADES *)	Percentage of Plans Completed On Time (RER TRADES *)	Percentage of Plans Late (RER TRADES *)	Total # of Plans Reviewed (RER TRADES *)	Total # of Plans Late (RER TRADES *)	Percentage of Plans Completed On Time (RER TRADES *)	Percentage of Plans Late (RER TRADES *)	Total # of Plans Reviewed (RER TRADES *)	Total # of Plans Late (RER TRADES *)	Percentage of Plans Completed On Time (REI TRADES *)	Percentage of Plans R Late (RER TRADES *)
Residential	2,197	0	100.00%	0.00%	2,185	1	99.95%	0.05%	2,056	1	99.95%	0.05%	1,826	1	99.95%	0.05%
Commercial	612	0	100.00%	0.00%	1,603	4	99.75%	0.25%	1,612	4	99.75%	0.25%	840	2	99.76%	0.24%
TOTAL	2,809	0	100.00%	0.00%	3,788	5	99.87%	0.13%	3,668	5	99.86%	0.14%	2,666	3	99.89%	0.11%

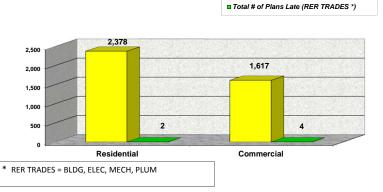












Total # of Plans Reviewed (RER TRADES \*)

MAY

