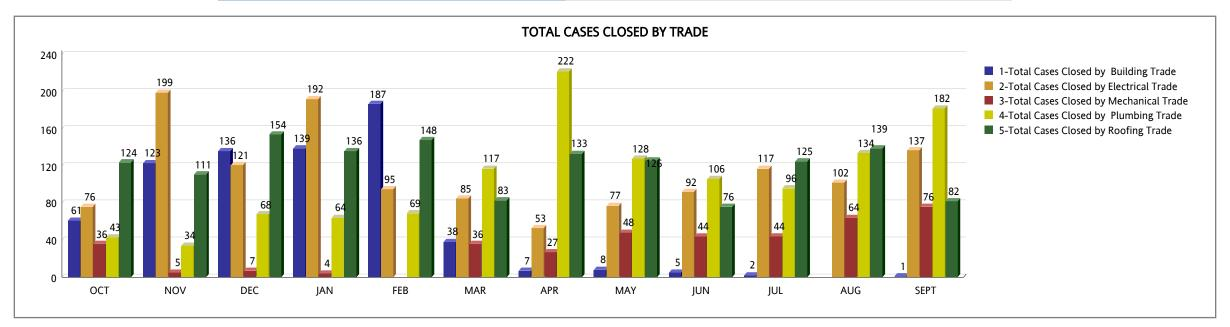
## MIAMI-DADE COUNTY DEPARTMENT OF REGULATORY AND ECONOMIC RESOURCES (RER)

Business Plan
BUILDING CODE VIOLATIONS CLOSED
From OCTOBER 2014 To SEPTEMBER 2015

	ОСТ	NOV	DEC	JAN	FEB	MAR	APR	MAY	JUN	JUL	AUG	SEPT	Total
Total Cases Closed by Building Trade	61	123	136	139	187	38	7	8	5	2	-	1	707
Total Cases Closed by Electrical Trade	76	199	121	192	95	85	53	77	92	117	102	137	1,346
Total Cases Closed by Mechanical Trade	36	5	7	4	-	36	27	48	44	44	64	76	391
Total Cases Closed by Plumbing Trade	43	34	68	64	69	117	222	128	106	96	134	182	1,263
Total Cases Closed by Roofing Trade	124	111	154	136	148	83	133	126	76	125	139	82	1,437
Total Cases Closed by Unknown Trade (cases not assigned to an Inspector	3	19	71	55	65	13	4	2	1	4	1	1	239
Total Cases Closed	343	491	557	590	564	372	446	389	324	388	440	479	5,383

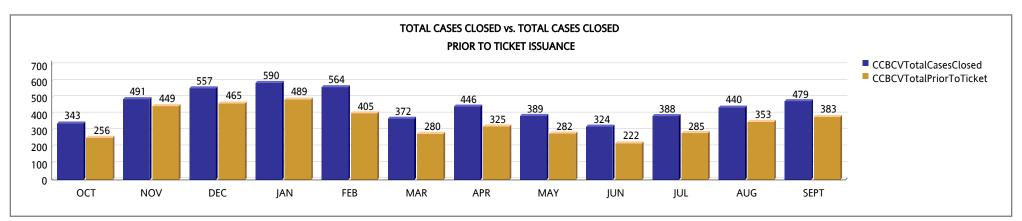


May 19, 2016 11:23:41 AM

## MIAMI-DADE COUNTY DEPARTMENT OF REGULATORY AND ECONOMIC RESOURCES (RER)

# Business Plan BUILDING CODE VIOLATIONS CLOSED From OCTOBER 2014 TO SEPTEMBER 2015

	ОСТ	NOV	DEC	JAN	FEB	MAR	APR	MAY	JUN	JUL	AUG	SEPT	Total
Cases Closed Prior to Ticket Issuance - Building Trade	38	116	115	117	121	30	5	6	4	2	-	1	555
Cases Closed Prior to Ticket Issuance - Electrical Trade	63	192	110	157	85	68	41	58	57	74	87	115	1,107
Cases Closed Prior to Ticket Issuance - Mechanical Trade	24	5	5	3	-	16	17	28	32	37	55	62	284
Cases Closed Prior to Ticket Issuance - Plumbing Trade	40	30	55	50	46	94	171	104	73	81	105	148	997
Cases Closed Prior to Ticket Issuance - Roofing Trade	90	89	124	111	100	60	87	84	55	87	106	56	1,049
Cases Closed Prior to Ticket Issuance (cases not assigned to an Inspector)	1	17	56	51	53	12	4	2	1	4	-	1	202
Total Cases Closed Pior to Ticket Issuance	256	449	465	489	405	280	325	282	222	285	353	383	4,194

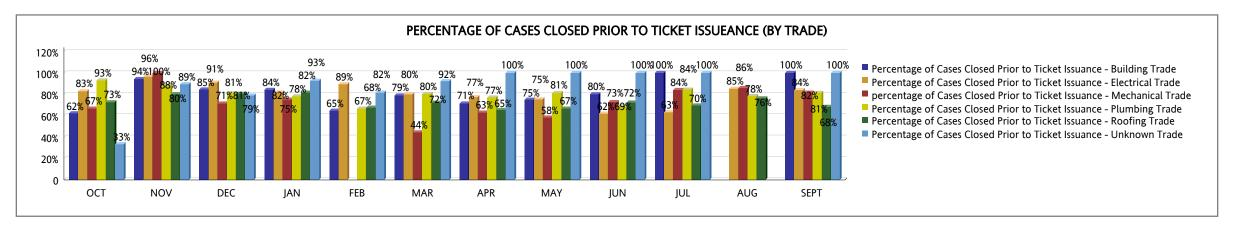


May 19, 2016 11:23:41 AM

## MIAMI-DADE COUNTY DEPARTMENT OF REGULATORY AND ECONOMIC RESOURCES (RER)

## Business Plan BUILDING CODE VIOLATIONS CLOSED From OCTOBER 2014 TO SEPTEMBER 2015

	ОСТ	NOV	DEC	JAN	FEB	MAR	APR	MAY	JUN	JUL	AUG	SEPT	Total
Percentage of Cases Closed Prior to Ticket Issuance - Building Trade	62%	94%	85%	84%	65%	79%	71%	75%	80%	100%	-	100%	79%
Percentage of Cases Closed Prior to Ticket Issuance - Electrical Trade	83%	96%	91%	82%	89%	80%	77%	75%	62%	63%	85%	84%	82%
percentage of Cases Closed Prior to Ticket Issuance - Mechanical Trade	67%	100%	71%	75%	-	44%	63%	58%	73%	84%	86%	82%	73%
Percentage of Cases Closed Prior to Ticket Issuance - Plumbing Trade	93%	88%	81%	78%	67%	80%	77%	81%	69%	84%	78%	81%	79%
Percentage of Cases Closed Prior to Ticket Issuance - Roofing Trade	73%	80%	81%	82%	68%	72%	65%	67%	72%	70%	76%	68%	73%
Percentage of Cases Closed Prior to Ticket Issuance - Unknown Trade	33%	89%	79%	93%	82%	92%	100%	100%	100%	100%	-	100%	85%
Percentage of Cases Closed Prior to Ticket	75%	91%	83%	83%	72%	75%	73%	72%	69%	73%	80%	80%	78%



May 19, 2016 11:23:41 AM