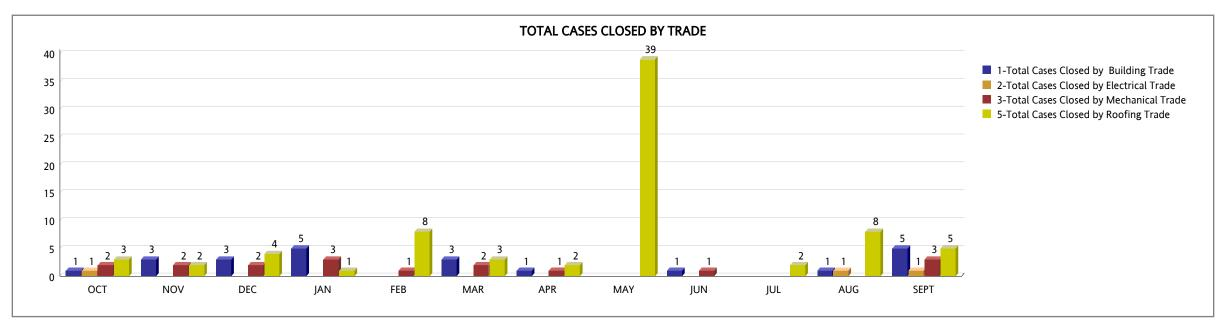
MIAMI-DADE COUNTY DEPARTMENT OF REGULATORY AND ECONOMIC RESOURCES (RER)

Business Plan BUILDING CODE VIOLATIONS CLOSED From OCTOBER 2019 To SEPTEMBER 2020

	ОСТ	NOV	DEC	JAN	FEB	MAR	APR	MAY	JUN	JUL	AUG	SEPT	Total
1-Total Cases Closed by Building Trade	1	3	3	5	0	3	1	0	1	0	1	5	23
2-Total Cases Closed by Electrical Trade	1	0	0	0	0	0	0	0	0	0	1	1	3
3-Total Cases Closed by Mechanical Trade	2	2	2	3	1	2	1	0	1	0	0	3	17
5-Total Cases Closed by Roofing Trade	3	2	4	1	8	3	2	39	0	2	8	5	77
6-Total Cases Closed by Unknown Trade (cases not assigned to an Inspector	319	326	280	487	252	473	216	123	129	238	254	481	3,578
Total Cases Closed	326	333	289	496	261	481	220	162	131	240	264	495	3,698

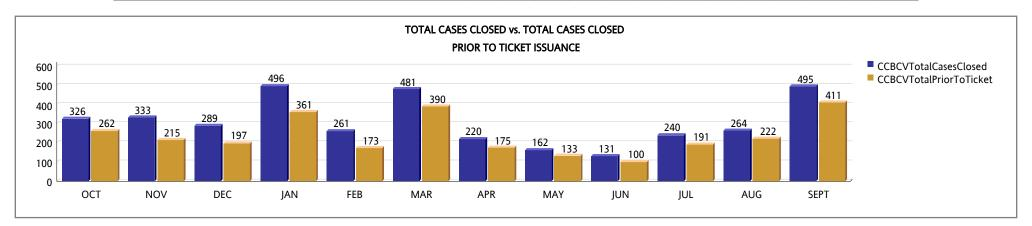


Oct 8, 2020 8:15:44 PM

MIAMI-DADE COUNTY DEPARTMENT OF REGULATORY AND ECONOMIC RESOURCES (RER)

Business Plan BUILDING CODE VIOLATIONS CLOSED From OCTOBER 2019 To SEPTEMBER 2020

	ОСТ	NOV	DEC	JAN	FEB	MAR	APR	MAY	JUN	JUL	AUG	SEPT	Total
1-Cases Closed Prior to Ticket Issuance - Building Trade	1	3	3	4	0	2	0	0	1	0	1	5	20
2-Cases Closed Prior to Ticket Issuance - Electrical Trade	1	0	0	0	0	0	0	0	0	0	1	1	3
3-Cases Closed Prior to Ticket Issuance - Mechanical Trade	1	2	0	1	1	1	0	0	0	0	0	0	6
5-Cases Closed Prior to Ticket Issuance - Roofing Trade	3	1	3	1	7	1	2	37	0	2	7	2	66
6-Cases Closed Prior to Ticket Issuance (cases not assigned to an Inspector)	256	209	191	355	165	386	173	96	99	189	213	403	2,735
Total Cases Closed Pior to Ticket Issuance	262	215	197	361	173	390	175	133	100	191	222	411	2,830

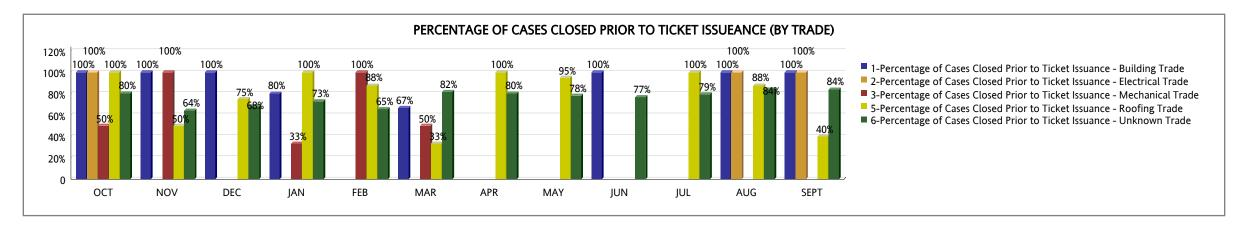


Oct 8, 2020 8:15:44 PM

MIAMI-DADE COUNTY DEPARTMENT OF REGULATORY AND ECONOMIC RESOURCES (RER)

Business Plan BUILDING CODE VIOLATIONS CLOSED From OCTOBER 2019 To SEPTEMBER 2020

	ОСТ	NOV	DEC	JAN	FEB	MAR	APR	MAY	JUN	JUL	AUG	SEPT	Total
1-Percentage of Cases Closed Prior to Ticket Issuance - Building Trade	100%	100%	100%	80%	0%	67%	0%	0%	100%	0%	100%	100%	87%
2-Percentage of Cases Closed Prior to Ticket Issuance - Electrical Trade	100%	0%	0%	0%	0%	0%	0%	0%	0%	0%	100%	100%	100%
3-Percentage of Cases Closed Prior to Ticket Issuance - Mechanical Trade	50%	100%	0%	33%	100%	50%	0%	0%	0%	0%	0%	0%	35%
5-Percentage of Cases Closed Prior to Ticket Issuance - Roofing Trade	100%	50%	75%	100%	88%	33%	100%	95%	0%	100%	88%	40%	86%
6-Percentage of Cases Closed Prior to Ticket Issuance - Unknown Trade	80%	64%	68%	73%	65%	82%	80%	78%	77%	79%	84%	84%	76%
Percentage of Cases Closed Prior to Ticket	80%	65%	68%	73%	66%	81%	80%	82%	76%	80%	84%	83%	77%



Oct 8, 2020 8:15:44 PM