MIAMI-DADE COUNTY DEPARTMENT OF REGULATORY AND ECONOMIC RESOURCES (RER)

Annual Permits Issued

FY: 2022/2023

From OCTOBER 1st, 2022 To SEPTEMBER 30th, 2023

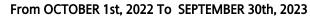
Р	ermit Type	ост	NOV	DEC	JAN	FEB	MAR	APRIL	MAY	JUN	JUL	AUG	SEP	Total YTD	Proj YTD
	Building	1,654	1,522	1,360	1,253	1,283	1,655	1,442	1,636	1,787	1,422	1,656	1,575	18,245	18,245
	Electrical	1,276	1,249	1,125	1,276	1,104	1,272	1,226	1,217	1,215	1,088	1,327	1,175	14,550	14,550
	LPGX	25	30	16	20	18	22	20	26	23	23	32	20	275	275
	Mechanical	477	444	422	409	317	490	443	426	471	393	538	458	5,288	5,288
	Plumbing	585	581	528	519	435	565	484	490	555	538	619	551	6,450	6,450
	Roofing	1,156	963	911	1,088	1,166	1,285	1,022	1,289	1,159	1,008	1,152	956	13,155	13,155
	Sign	89	67	54	38	74	65	74	51	81	47	72	47	759	759
Tot	al Per Month	5,262	4,856	4,416	4,603	4,397	5,354	4,711	5,135	5,291	4,519	5,396	4,782	58,722	58,722

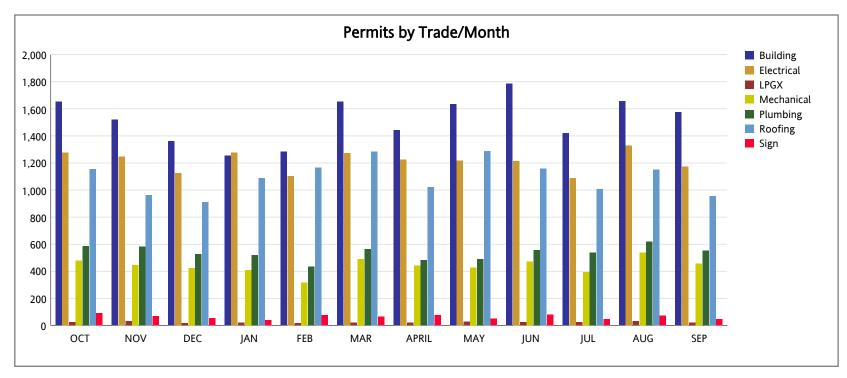
Oct 8, 2023 8:00:15 PM

MIAMI-DADE COUNTY DEPARTMENT OF REGULATORY AND ECONOMIC RESOURCES (RER)

Annual Permits Issued

FY: 2022/2023
om OCTOBER 1st 2022 To SEPTEMBER 30th 2023

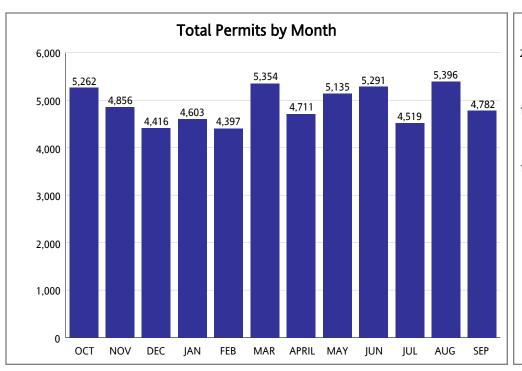


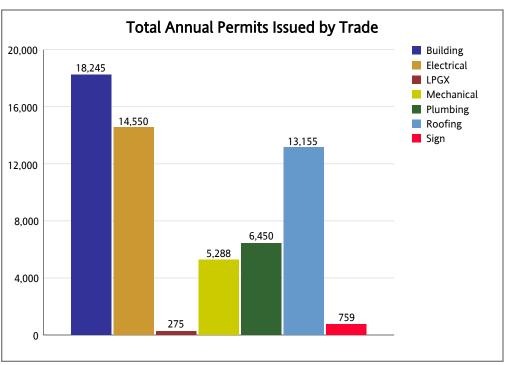


Oct 8, 2023 8:00:15 PM

MIAMI-DADE COUNTY DEPARTMENT OF REGULATORY AND ECONOMIC RESOURCES (RER)

Annual Permits Issued
FY: 2022/2023
From OCTOBER 1st, 2022 To SEPTEMBER 30th, 2023





Oct 8, 2023 8:00:15 PM