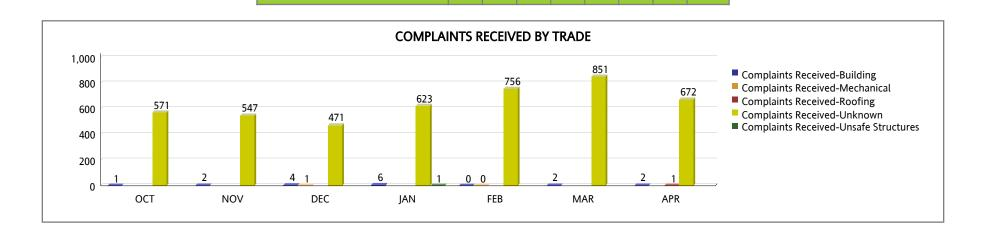
## MIAMI-DADE COUNTY DEPARTMENT OF REGULATORY AND ECONOMIC RESOURCES (RER)

Business Plan

Complaints Received 572 549 476 630 756 853 675 4,511

COMPLAINTS RECEIVED FOR BUILDING CODE VIOLATIONS
Fiscal Year: 2023 / 2024

	ОСТ	NOV	DEC	JAN	FEB	MAR	APR	FYTD
Complaints Received-Building	1	2	4	6	0	2	2	17
Complaints Received-Mechanical	0	0	1	0	0	0	0	1
Complaints Received-Roofing	0	0	0	0	0	0	1	1
Complaints Received-Unknown	571	547	471	623	756	851	672	4,491
Complaints Received-Unsafe Structures	0	0	0	1	0	0	0	1



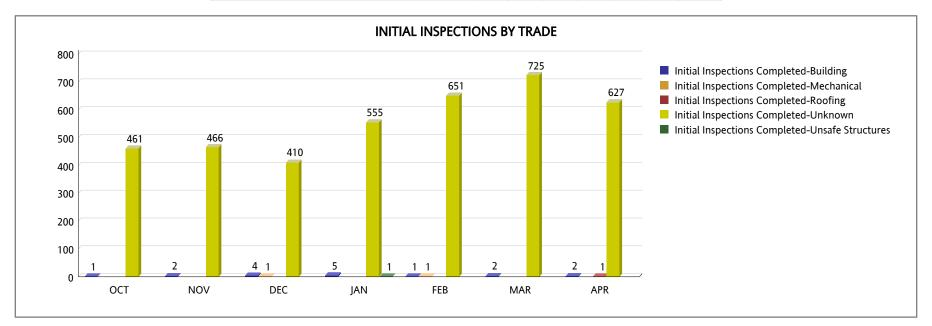
May 8, 2024 8:15:11 PM

## MIAMI-DADE COUNTY DEPARTMENT OF REGULATORY AND ECONOMIC RESOURCES (RER)

Business Plan
COMPLAINTS RECEIVED FOR BUILDING CODE VIOLATIONS

Fiscal Year: 2023 / 2024

	ОСТ	NOV	DEC	JAN	FEB	MAR	APR	FYTD
Initial Inspections Completed-Building	1	2	4	5	1	2	2	17
Initial Inspections Completed-Mechanical	0	0	1	0	1	0	0	2
Initial Inspections Completed-Roofing	0	0	0	0	0	0	1	1
Initial Inspections Completed-Unknown	461	466	410	555	651	725	627	3,895
Initial Inspections Completed-Unsafe Structures	0	0	0	1	0	0	0	1
Initial Inspections Completed	462	468	415	561	653	727	630	3,916

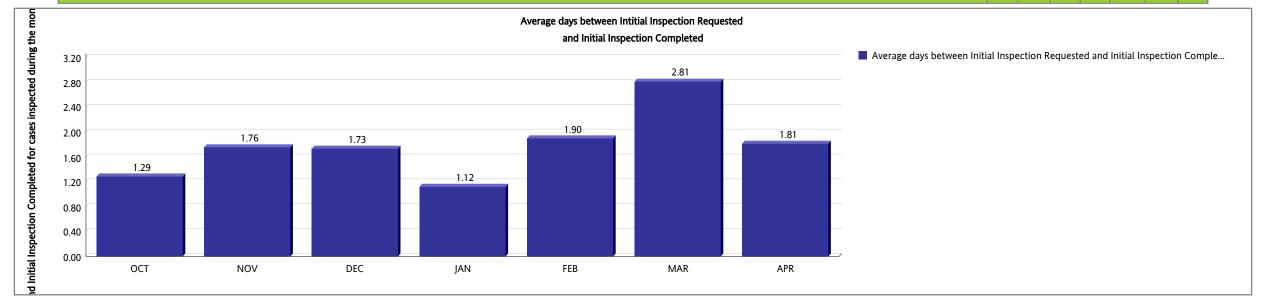


May 8, 2024 8:15:11 PM

## MIAMI-DADE COUNTY DEPARTMENT OF REGULATORY AND ECONOMIC RESOURCES (RER)

Business Plan
COMPLAINTS RECEIVED FOR BUILDING CODE VIOLATIONS
Fiscal Year: 2023 / 2024

	ОСТ	NOV	DEC	JAN	FEB	MAR	APR
Ave. days between Initial Inspections Requested and Initial Inspection Completed for cases inspected during the month and case open date as far back as October 2003- Building		3.00	0.50	1.40	10.00	0	4.00
Ave. days between Initial Inspections Requested and Initial Inspection Completed for cases inspected during the month and case open date as far back as October 2003- Mechanical	0	0	0	0	0	0	0
Ave. days between Initial Inspections Requested and Initial Inspection Completed for cases inspected during the month and case open date as far back as October 2003- Roofing	0	0	0	0	0	0	0
Ave. days between Initial Inspections Requested and Initial Inspection Completed for cases inspected during the month and case open date as far back as October 2003-Handled by Unsafe Structure Unit Inspectors	0	0	0	0	0	0	0
Ave. days between Initial Inspections Requested and Initial Inspection Completed for cases inspected during the month and case open date as far back as October 2003-Unknown	1.29	1.75	1.75	1.12	1.89	2.82	1.81
Average days between Initial Inspection Requested and Initial Inspection Completed for cases inspected during the month and case open date as far back as October 2003	1.29	1.76	1.73	1.12	1.90	2.81	1.81



May 8, 2024 8:15:11 PM