MIAMI-DADE COUNTY DEPARTMENT OF REGULATORY AND ECONOMIC RESOURCES (RER)

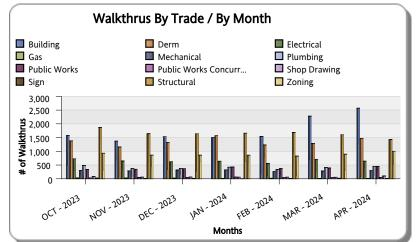
PERMIT SERVICES DIVISION

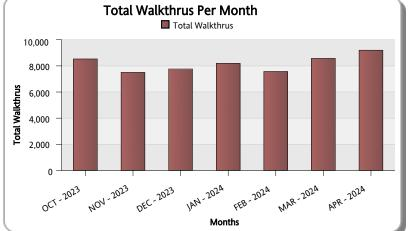
PLANS PROCESSING - WALKTHRUS

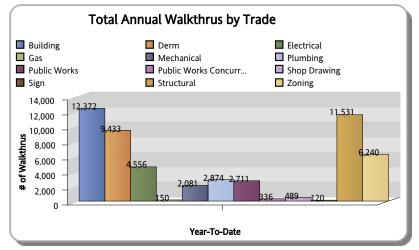
INITIAL REVIEW ONLY - ** Includes Dup Function **

From 10/01/2023 To 09/30/2024

Trades/Reviews	OCT - 2023	NOV - 2023	DEC - 2023	JAN - 2024	FEB - 2024	MAR - 2024	APR - 2024	Total YTD
Building	1,574	1,371	1,532	1,499	1,544	2,281	2,571	12,372
Derm	1,381	1,159	1,328	1,569	1,233	1,290	1,473	9,433
Electrical	728	649	622	641	561	712	643	4,556
Gas	31	27	26	18	22	14	12	150
Mechanical	301	289	323	325	262	284	297	2,081
Plumbing	485	372	381	423	343	416	454	2,874
Public Works	343	349	368	431	374	394	452	2,711
Public Works Concurrency	37	49	53	63	43	43	48	336
Shop Drawing	83	61	63	60	60	58	104	489
Sign	26	13	20	5	15	22	19	120
Structural	1,872	1,644	1,639	1,660	1,685	1,602	1,429	11,531
Zoning	932	861	861	860	826	897	1,003	6,240
Total Per Month	7,793	6,844	7,216	7,554	6,968	8,013	8,505	52,893







Source: Information Technology Department

Data Compiled and Report Produced by the Department of Regulatory and Economic Resources

May 8, 2024